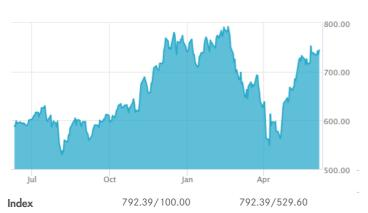


BlueStar® Artificial Intelligence Index

The BlueStar® Artificial Intelligence Index (BAI) tracks the performance of the largest and most liquid companies in the global artificial intelligence industry. This is a modified market cap-weighted index, and only includes companies involved in hardware, software, or services related to machine learning or artificial intelligence.

Key Features



Size and Liquidity Requirements

Full MCap of at least 1 bln USD. Three month average-daily-trading volume of at least 2 mln USD at a review and also at the previous two reviews. At least 250,000 shares traded per month over the last six months at a review and also at the previous two reviews.

Universe

Companies have to generate at least 50% revenues from hardware, software, or services related to machine learning or artificial intelligence.

Diversification

Company weightings are capped at 5%.

Semi-annually in March and September with quarterly rebalances.

Index Data

INDEX PARAM	METERS		
Launch Date	26 Mar 2018	Components	74
Туре	Sector	Volatility (250 days)	31.16
Currency	USD	Full MCap bn USD	12,784.50
Base Date	31 Dec 2012	Float MCap bn USD	10,288.48
Base Value	100.00	Correlation* (250 days)	0.76

^{*} Indxx Global Robotics & Artificial Intelligence * as of 31 May 2025

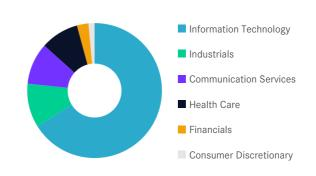
FUNDAMENTALS*	
Price/Earnings Trailing	-16.90
Price/Book	3.56
Price/Sales	5.24
Price/Cash Flow	23.74
Dividend Yield	0.33

ANNUALISED PERFORMANCE*			
1 Month	11.61%		
1 Year	26.13%		
3 Years	17.28%		
5 Years	12.28%		
Since Inception	17.52%		

^{*} Total Return Net Index

Sector Weightings

Information Technology 61 66.16% Industrials 5 10.46% Communication Services 3 9.96% Health Care 3 9.20% Financials 1 2.78% Consumer Discretionary 1 1.43%	Sector	Count	Weight
Communication Services 3 9.96% Health Care 3 9.20% Financials 1 2.78%	Information Technology	61	66.16%
Health Care 3 9.20% Financials 1 2.78%	Industrials	5	10.46%
Financials 1 2.78%	Communication Services	3	9.96%
	Health Care	3	9.20%
Consumer Discretionary 1 1.43%	Financials	1	2.78%
	Consumer Discretionary	1	1.43%

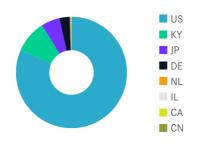


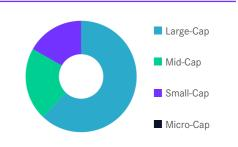


BlueStar® Artificial Intelligence Index

Country and Size Weightings

Country	Count	Weight			
United States	58	81.56%			
Cayman Islands	7	9.49%			
Japan	2	5.45%			
Germany	1	3.02%			
Netherlands	2	0.25%			
Israel	2	0.14%			
Canada	1	0.07%			
China	1	0.02%			





Size	Count	Weight
Large-Cap (> 6 bn)	42	62.10%
Mid-Cap (1.5 bn - 6 bn)	17	21.08%
Small-Cap (0.2 bn - 1.5 bn)	15	16.82%
Micro-Cap (0.0 bn - 0.2 bn)	0	0.00%

Index Components

Top Components by Weight	Country	Weight
MICROSOFT CORP	US	5.51%
NVIDIA CORP	US	5.50%
META PLATFORMS INC	US	5.06%
ALPHABET INC-CL A	US	4.67%
APPLOVIN CORP	US	4.13%
XOMETRY INC-A	US	3.86%
SYMBOTIC INC	US	3.76%
GRAIL INC	US	3.35%
C3AI INC	US	3.23%
BIGBEAR.AI HOLDINGS INC	US	3.17%
SAP AG-SPONSORED ADR	DE	3.02%
DYNATRACE INC	US	3.01%
Subtotal		48.27%

Best Performing Components	YTD	1 Day
SOUNDHOUND AI INC-A	-49.04%	6.76%
PALANTIR TECHNOLOGIES INC	68.87%	6.51%
IONQ INC	-6.58%	6.44%
PAGERDUTY INC	-10.51%	6.24%
PAGAYA TECHNOLOGIES LTD - CLASS A	88.48%	4.54%

Worst Performing Components	YTD	1 Day
BRAZE INC-A	-29.01%	-17.65%
SAMSARA INC	3.23%	-4.55%
DOBOT ORD H	147.27%	-2.89%
HORIZONROBOT-W ORD	96.06%	-2.88%
GRAIL INC	114.90%	-2.86%

Symbols

	Symbol	ISIN	WKN	Sedol	Bloomberg	Reuters	Telekurs
Price Return	BAIPR	DE000A30A004	A30A00	BL54G49	BAIPR	.BAIPR	118227296
Total Return Net	BAINTR	DE000A3CLJ05	A3CLJ0	BLNPND2	BAINTR	.BAINTR	57061602
Total Return Gross	-	-	-	-	-	-	-



BlueStar® Artificial Intelligence Index

For further information visit www.marketvector.com

Nothing on this factsheet shall be considered a solicitation to buy or an offer to sell a security, or any other product or service, to any person in any jurisdiction where such offer, solicitation, purchase or sale would be unlawful under the laws of such jurisdiction. Neither MarketVector Indexes GmbH nor any of its licensors makes any warranties or representations, express or implied, to the user with respect to any of the data contained herein. The data is provided for informational purposes only, and the Company shall not be responsible or liable for the accuracy, usefulness or availability of any information transmitted or made available through it. The MarketVectorTM family of indexes (MarketVectorTM, Bluestar[®]), MVIS[®]) is protected through various intellectual property rights and unfair competition and misappropriation laws. MVIS[®] is a registered trademark of Van Eck Associates Corporation that has been licensed to MarketVector Indexes GmbH. MarketVectorTM and MarketVector IndexesTM are pending trademarks of Van Eck Associates Corporation. BlueStar[®], BlueStar Indexes[®], BIGI[®] and BIGITech[®] are trademarks of MarketVector Indexes GmbH. You require a licence to launch any product whose performance is linked to the value of a particular MarketVectorTM Index and for all use of the MarketVectorTM name or name of the MarketVectorTM Index in the marketing of the product.