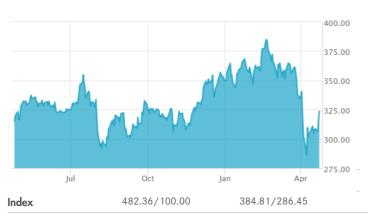


BlueStar® Autonomous Driving Index

The BlueStar® Autonomous Driving Index (BAUT) tracks the performance of the largest and most liquid companies in the global autonomous driving industry. This is a modified market cap-weighted index, and only includes companies that generate at least 50% of their revenue from products or services related to the development of autonomous driving technology, such as advanced driver assistance or autonomous driving systems, vehicle-to-vehicle and vehicle-to-everything communications, and automobile-embedded machine learning systems.

Key Features



Size and Liquidity Requirements

Full MCap of at least 250 mln USD. Three month average-daily-trading volume of at least 1 mln USD at a review and also at the previous two reviews. At least 250,000 shares traded per month over the last six months at a review and also at the previous two reviews.

Universe

Companies have to offer products or services that facilitate ADAS or autonomous driving, fleet management, or automobile infotainment.

Diversification

Companies are equally weighted within tiers.

Review

Semi-annual in June and December.

Index Data

INDEX PARAM	METERS		
Launch Date	10 May 2018	Components	102
Туре	Sector	Volatility (250 days)	26.31
Currency	USD	Full MCap bn USD	6,704.98
Base Date	28 Dec 2012	Float MCap bn USD	5,218.91
Base Value	100.00	Correlation* (250 days)	0.51

^{*} NASDAQ OMX Global Automobile

FUNDAMENTALS*	
Price/Earnings Trailing	-35.48
Price/Book	1.45
Price/Sales	0.68
Price/Cash Flow	5.66
Dividend Yield	1.73
as of 21 Mar 2025	

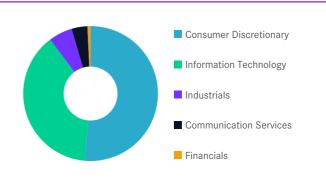
* as	of 31	Mar 2025	

ANNUALISED PERFORMANCE*				
1 Month	-9.12%			
1 Year	2.82%			
3 Years	-1.50%			
5 Years	8.48%			
Since Inception	10.00%			

^{*} Total Return Net Index

Sector Weightings

45 47	51.41% 38.35%
47	38.35%
5	5.68%
3	3.81%
2	0.74%

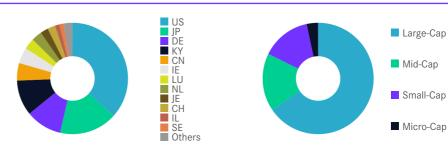




BlueStar® Autonomous Driving Index

Country and Size Weightings

Country	Count	Weight
United States	46	36.78%
Japan	14	16.81%
Germany	10	10.52%
Cayman Islands	8	10.30%
China	3	5.09%
Ireland	3	4.60%
Luxembourg	1	3.18%
Netherlands	4	3.06%
Jersey	1	2.32%
Switzerland	1	2.25%
Israel	1	1.37%
Sweden	3	1.18%
Others	7	2.55%



Size	Count	Weight
Large-Cap (> 6 bn)	54	65.49%
Mid-Cap (1.5 bn - 6 bn)	21	16.79%
Small-Cap (0.2 bn - 1.5 bn)	23	14.39%
Micro-Cap (0.0 bn - 0.2 bn)	4	3.33%

Index Components

Top Components by Weight	Country	Weight
ZHEJIANG LEAPMOTOR TECHNOLOG	CN	4.21%
HESAI GROUP	KY	3.23%
SPOTIFY TECHNOLOGY SA	LU	3.18%
KYOCERA CORP ORD	JP	2.95%
HONDA MOTOR CO LTD-SPONS ADR	JP	2.92%
PANASONIC HOLDINGS CORP	JP	2.76%
GOODYEAR TIRE & RUBBER CO	US	2.71%
MERCEDES-BENZ GROUP AG	DE	2.64%
INTEL CORP	US	2.62%
BAYERISCHE MOTOREN WERKE AG	DE	2.60%
HIMAX TECHNOLOGIES INC	KY	2.54%
JTEKT CORP (KOYO SEIKO) ORD	JP	2.47%
Subtotal		34.83%

Best Performing Components		1 Day	
IMOTIONAUTOTECH ORD H	-8.54%	12.72%	
HORIZONROBOT-W ORD	62.68%	10.57%	
HESAI GROUP	4.12%	9.93%	
MOBILEYE GLOBAL INC-A	-33.73%	9.54%	
CEVA INC	-19.11%	8.60%	

Worst Performing Components	YTD	1 Day
TOMTOM INTERNATIONAL BV	6.45%	-3.93%
INDIE SEMICONDUCTOR INC	-55.06%	-1.62%
ERICSSON TEL-SP ADR	4.34%	-1.42%
HELLA GMBH & CO KGAA	9.73%	-1.00%
UBER TECHNOLOGIES INC	22.30%	-0.90%

Symbols

	Symbol	ISIN	WKN	Sedol	Bloomberg	Reuters	Telekurs
Price Return	BAUT	DE000A30A012	A30A01	BL54G61	BAUT	.BAUT	118227298
Total Return Net	BAUTNTR	DE000A3CLJ21	A3CLJ2	BLNPNG5	BAUTNTR	.BAUTNTR	57061604
Total Return Gross	-	-	-	-	-	-	-



BlueStar® Autonomous Driving Index

For further information visit www.marketvector.com

Nothing on this factsheet shall be considered a solicitation to buy or an offer to sell a security, or any other product or service, to any person in any jurisdiction where such offer, solicitation, purchase or sale would be unlawful under the laws of such jurisdiction. Neither MarketVector Indexes GmbH nor any of its licensors makes any warranties or representations, express or implied, to the user with respect to any of the data contained herein. The data is provided for informational purposes only, and the Company shall not be responsible or liable for the accuracy, usefulness or availability of any information transmitted or made available through it. The MarketVectorTM family of indexes (MarketVectorTM, Bluestar[®]), MVIS[®]) is protected through various intellectual property rights and unfair competition and misappropriation laws. MVIS[®] is a registered trademark of Van Eck Associates Corporation that has been licensed to MarketVector Indexes GmbH. MarketVectorTM and MarketVector IndexesTM are pending trademarks of Van Eck Associates Corporation. BlueStar[®], BlueStar Indexes[®], BIGI[®] and BIGITech[®] are trademarks of MarketVector Indexes GmbH. You require a licence to launch any product whose performance is linked to the value of a particular MarketVectorTM Index and for all use of the MarketVectorTM name or name of the MarketVectorTM Index in the marketing of the product.