

BlueStar® Global E-Brokers and Digital Capital Markets Index

The BlueStar® Global E-Brokers and Digital Capital Markets index (BBIDS) tracks the performance of the largest and most liquid companies in the global online brokerage industry. This is a modified market cap-weighted index, and only includes companies that generate at least 50% of their revenue from online brokerage.

Key Features



Size and Liquidity Requirements

Full MCap of at least 150 mln USD. Three month average-daily-trading volume of at least 1 mln USD at a review and also at the previous two reviews. At least 250,000 shares traded per month over the last six months at a review and also at the previous two reviews.

Pure-Play

Companies have to generate at least 50% of revenue from online brokerage, trading platform technology, market making, or digital asset capital market activities.

Diversification

Company weightings are capped at 8%.

Semi-annually in March and September with quarterly rebalances.

Index Data

INDEX PARAM	METERS		
Launch Date	23 Aug 2021	Components	24
Туре	Sector	Volatility (250 days)	28.90
Currency	USD	Full MCap bn USD	323.76
Base Date	31 Dec 2019	Float MCap bn USD	234.58
Base Value	100.00	Correlation* (250 days)	0.85

^{*} Dow Jones U.S. Select Investment Services * as of 31 Mar 2025

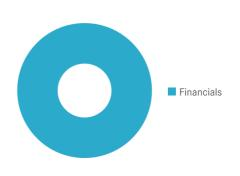
FUNDAMENTALS*	
Price/Earnings Trailing	18.59
Price/Book	3.09
Price/Sales	3.57
Price/Cash Flow	11.77
Dividend Yield	1.37

ANNUALISED PERFORMANCE*				
1 Month	0.28%			
1 Year	45.95%			
3 Years	18.56%			
5 Years	19.75%			
Since Inception	18.98%			

^{*} Total Return Net Index

Sector Weightings

Sector	Count	Weight
Financials	24	100.00%

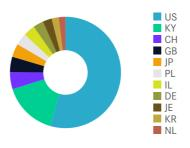


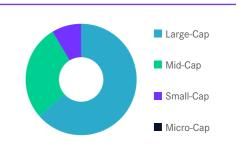


BlueStar® Global E-Brokers and Digital Capital Markets Index

Country and Size Weightings

,				
Country	Count	Weight		
United States	8	54.43%		
Cayman Islands	6	15.72%		
Switzerland	1	4.93%		
United Kingdom	1	4.48%		
Japan	2	3.87%		
Poland	1	3.49%		
Israel	1	3.40%		
Germany	1	3.02%		
Jersey	1	2.63%		
South Korea	1	2.08%		
Netherlands	1	1.95%		





Size	Count	Weight
Large-Cap (> 6 bn)	10	63.57%
Mid-Cap (1.5 bn - 6 bn)	9	27.81%
Small-Cap (0.2 bn - 1.5 bn)	5	8.62%
Micro-Cap (0.0 bn - 0.2 bn)	0	0.00%

Index Components

Top Components by Weight	Country	Weight
ROBINHOOD MARKETS INC - A	US	8.99%
SCHWAB (CHARLES) CORP	US	8.22%
COINBASE GLOBAL INC -CLASS A	US	7.96%
INTERACTIVE BROKERS GROUP INC	US	7.40%
SOFI TECHNOLOGIES INC	US	7.36%
TRADEWEB MARKETS INC	US	6.36%
SWISSQUOTE GROUP HOLDING-REG	СН	4.93%
MARKETAXESS HOLDINGS INC	US	4.63%
IG GROUP HOLDINGS PLC	GB	4.48%
XP INC	KY	4.23%
VIRTU FINANCIAL INC	US	3.51%
X-TRADE BROKERS DOM MAKLERSK	PL	3.49%
Subtotal		71.57%

Best Performing Components	YTD	1 Day	
BRIGHT SMART SECURITIES AND COMMODIT	33.92%	9.30%	
ROBINHOOD MARKETS INC - A	19.86%	6.11%	
OSL GROUP LTD	45.41%	4.48%	
SOFI TECHNOLOGIES INC	-23.77%	4.17%	
XP INC	27.09%	4.01%	

Worst Performing Components	YTD	1 Day
MARKETAXESS HOLDINGS INC	-3.36%	-2.17%
IG GROUP HOLDINGS PLC	12.58%	-1.18%
PLUS500 LTD	22.00%	-0.60%
SWISSQUOTE GROUP HOLDING-REG	24.65%	-0.29%
FLOW TRADERS NV	53.74%	0.08%

Symbols

	Symbol	ISIN	WKN	Sedol	Bloomberg	Reuters	Telekurs
Price Return	BBIDS	DE000SL0D4T2	SL0D4T	BMFJPL1	BBIDS	.BBIDS	113163234
Total Return Net	BBIDSNTR	DE000SL0D4U0	SL0D4U	BMFJPN3	BBIDSNTR	.BBIDSNTR	113163236
Total Return Gross	BBIDSTR	DE000SL0D4V8	SL0D4V	BMFJPP5	BBIDSTR	.BBIDSTR	113163238



BlueStar® Global E-Brokers and Digital Capital Markets Index

For further information visit www.marketvector.com

Nothing on this factsheet shall be considered a solicitation to buy or an offer to sell a security, or any other product or service, to any person in any jurisdiction where such offer, solicitation, purchase or sale would be unlawful under the laws of such jurisdiction. Neither MarketVector Indexes GmbH nor any of its licensors makes any warranties or representations, express or implied, to the user with respect to any of the data contained herein. The data is provided for informational purposes only, and the Company shall not be responsible or liable for the accuracy, usefulness or availability of any information transmitted or made available through it. The MarketVectorTM family of indexes (MarketVectorTM, Bluestar[®]), MVIS[®]) is protected through various intellectual property rights and unfair competition and misappropriation laws. MVIS[®] is a registered trademark of Van Eck Associates Corporation that has been licensed to MarketVector Indexes GmbH. MarketVectorTM and MarketVector IndexesTM are pending trademarks of Van Eck Associates Corporation. BlueStar[®], BlueStar Indexes[®], BIGI[®] and BIGITech[®] are trademarks of MarketVector Indexes GmbH. You require a licence to launch any product whose performance is linked to the value of a particular MarketVectorTM Index and for all use of the MarketVectorTM name or name of the MarketVectorTM Index in the marketing of the product.