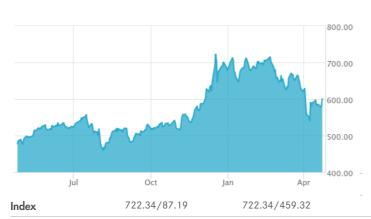


BlueStar® Machine Learning and Quantum Computing Index

The BlueStar® Machine Learning and Quantum Computing Index (BQTUM) tracks the performance of the largest and most liquid companies in the global quantum computing and machine learning industries. This is a modified market cap-weighted index, and only includes companies that are acitive in the quantum computing or machine learning business, such as the development or use of quantum computers or computing chips, superconducting materials, applications built on quantum computers, embedded artificial intelligence chips, or software that specialize in the perception, collection, visualization, or management of big data.

Key Features



Size and Liquidity Requirements

Full MCap of at least 150 mln USD. Three months average-daily-trading volume of at least 1 mln USD at a review and also at the previous two reviews. At least 250,000 shares traded per month over the last six months at a review and also at the previous two reviews.

Universe

Companies have to offer products or services related to quantum computing or machine learning technology.

Diversification

Companies are equally weighted.

Review

Semi-annual in June and December.

Index Data

INDEX PARAM	METERS		
Launch Date	07 Jun 2018	Components	69
Туре	Sector	Volatility (250 days)	29.45
Currency	USD	Full MCap bn USD	11,314.73
Base Date	18 Dec 2015	Float MCap bn USD	9,211.31
Base Value	100.00	Correlation* (250 days)	0.73

^{*} Indxx Global Robotics & Artificial Intelligence * as of 31 Mar 2025

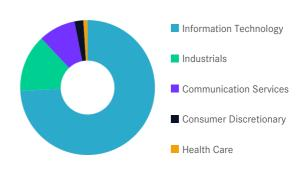
FUNDAMENTALS*	
Price/Earnings Trailing	38.96
Price/Book	3.38
Price/Sales	2.75
Price/Cash Flow	14.10
Dividend Yield	1.30
604.44 0005	

ANNUALISED PERFORMANCE*				
1 Month	-7.72%			
1 Year	27.09%			
3 Years	16.23%			
5 Years	22.77%			
Since Inception	21.13%			

^{*} Total Return Net Index

Sector Weightings

Sector	Count	Weight
Information Technology	53	74.25%
Industrials	9	13.73%
Communication Services	5	8.86%
Consumer Discretionary	1	2.17%
Health Care	1	0.99%

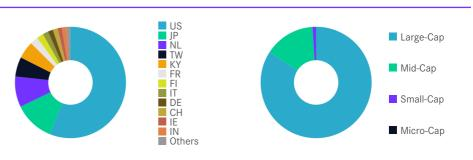




BlueStar® Machine Learning and Quantum Computing Index

Country and Size Weightings

Country	Count	Weight
United States	41	56.09%
Japan	7	11.73%
Netherlands	6	8.89%
Taiwan	4	5.69%
Cayman Islands	3	5.02%
France	1	2.33%
Finland	1	1.95%
Italy	1	1.68%
Germany	1	1.47%
Switzerland	1	1.41%
Ireland	1	1.28%
India	1	1.27%
Others	1	1.18%



Size	Count	Weight
Large-Cap (> 6 bn)	58	84.14%
Mid-Cap (1.5 bn - 6 bn)	10	14.81%
Small-Cap (0.2 bn - 1.5 bn)	1	1.05%
Micro-Cap (0.0 bn - 0.2 bn)	0	0.00%

Index Components

Top Components by Weight	Country	Weight
D-WAVE QUANTUM INC	US	3.59%
ORANGE SA	FR	2.33%
PALANTIR TECHNOLOGIES INC	US	2.26%
ALIBABA GROUP HOLDING-SP ADR	KY	2.17%
NEC CORP ORD	JP	2.14%
RIGETTI COMPUTING INC	US	2.00%
ROYAL KPN NV	NL	1.98%
NOKIA CORP-SPON ADR	FI	1.95%
FUJITSU LTD ORD	JP	1.82%
INTERNATIONAL BUSINESS MACHINES CORP	US	1.73%
REPLY SPA	IT	1.68%
MITSUBISHI ELECTRIC CORP	JP	1.68%
Subtotal		25.32%

Best Performing Components	YTD	1 Day
D-WAVE QUANTUM INC	-15.12%	14.08%
MKS INSTRUMENTS INC	-34.80%	8.03%
COHERENT CORP	-37.36%	7.64%
PALANTIR TECHNOLOGIES INC	33.31%	7.27%
MONGODB INC	-30.13%	6.91%

Worst Performing Components	YTD	1 Day
NEC CORP ORD	29.35%	-1.88%
ORANGE SA	44.13%	-1.81%
NVE CORP	-29.44%	-1.19%
ROYAL KPN NV	28.82%	-1.16%
NIPPON TELEGRAPH & TELEPHONE ORD	6.68%	-1.07%

Symbols

	Symbol	ISIN	WKN	Sedol	Bloomberg	Reuters	Telekurs
Price Return	BQTUM	DE000SL0FUQ7	SL0FUQ	BQ0GS05	BQTUM	.BQTUM	118655363
Total Return Net	BQTUMNTR	DE000SL0FUR5	SL0FUR	BQ0GS16	BQTUMNTR	.BQTUMNTR	118655364
Total Return Gross	BQTUMTR	DE000SLA5JF2	SLA5JF	BMGR4X9	BQTUMTR	.BQTUMTR	42196303



BlueStar® Machine Learning and Quantum Computing Index

For further information visit www.marketvector.com

Nothing on this factsheet shall be considered a solicitation to buy or an offer to sell a security, or any other product or service, to any person in any jurisdiction where such offer, solicitation, purchase or sale would be unlawful under the laws of such jurisdiction. Neither MarketVector Indexes GmbH nor any of its licensors makes any warranties or representations, express or implied, to the user with respect to any of the data contained herein. The data is provided for informational purposes only, and the Company shall not be responsible or liable for the accuracy, usefulness or availability of any information transmitted or made available through it. The MarketVectorTM family of indexes (MarketVectorTM, Bluestar[®]), MVIS[®]) is protected through various intellectual property rights and unfair competition and misappropriation laws. MVIS[®] is a registered trademark of Van Eck Associates Corporation that has been licensed to MarketVector Indexes GmbH. MarketVectorTM and MarketVector IndexesTM are pending trademarks of Van Eck Associates Corporation. BlueStar[®], BlueStar Indexes[®], BIGI[®] and BIGITech[®] are trademarks of MarketVector Indexes GmbH. You require a licence to launch any product whose performance is linked to the value of a particular MarketVectorTM Index and for all use of the MarketVectorTM name or name of the MarketVectorTM Index in the marketing of the product.