

MarketVector™ Brazil BESST Quality (BRL) Index

The MarketVector™ Brazil BESST Quality (BRL) Index is a country index tracking the performance of Brazilian companies operating in the Banking, Electric Utilities, Insurance, Telecommunication Services, or Water Utilities industries and meeting quality and dividend criteria.

Key Features



Size and Liquidity Requirements

Full MCap of at least 150 mln USD. Three month average-daily-trading volume of at least 1 mln USD at a review and also at the previous two reviews. At least 250,000 shares traded per month over the last six months at a review and also at the previous two reviews.

Universe

Brazilian companies.

Diversification

Company weightings are capped at 8%.

Review

Quarterly.

Index Data

INDEX PARAM	METERS		
Launch Date	12 May 2026	Components	23
Туре	Country	Volatility (250 days)	15.85
Currency	BRL	Full MCap bn USD	1,368.86
Base Date	31 Dec 2020	Float MCap bn USD	695.54
Base Value	1,000.00	Correlation* (250 days)	0.00

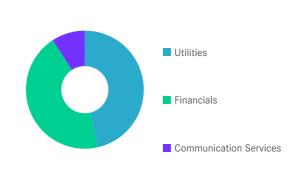
FUNDAMENTALS*	
Price/Earnings Trailing	9.02
Price/Book	1.49
Price/Sales	1.21
Price/Cash Flow	4.58
Dividend Yield	5.17
* 20 of 21 May 2025	

ANNUALISED PERFORMANCE*			
1 Month	1.54%		
1 Year	16.87%		
3 Years	10.53%		
5 Years	-		
Since Inception	5.52%		

as of 31 May 2025 * Total Return Net Index

Sector Weightings

Sector	Count	Weight	Count*	Weight*	Difference
Utilities	13	46.43%	13	46.43%	-0.00%
Financials	8	44.39%	8	44.39%	-0.00%
Communication Services	2	9.17%	2	9.17%	-0.00%

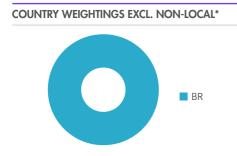


^{*} represent hypothetical values obtained excluding non-local components

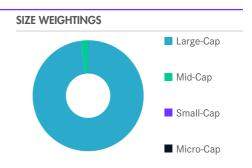


MarketVector[™] Brazil BESST Quality (BRL) Index

Country and Size Weightings







Country	Count	Weight
Brazil	23	100.00%

Non-Local	Count	Weight
0	23	100.00%
		Non-Local Count 0 23

Size	Count	Weight
Large-Cap (> 6 bn)	22	97.86%
Mid-Cap (1.5 bn - 6 bn)	1	2.14%
Small-Cap (0.2 bn - 1.5 bn)	0	0.00%
Micro-Cap (0.0 bn - 0.2 bn)	0	0.00%

Index Components

Top Components by Weight	Non-Loca	l Country	Weight
BANCO BRADESCO SA ORD PFD	-	BR	9.54%
ITAU UNIBANCO HLDG (MULTIPLO) PFD	-	BR	8.51%
CIA SANEAMENTO BASICO DE SP	-	BR	8.49%
BANCO BTG PACTUAL SA-UNIT	-	BR	8.36%
EQUATORIAL ENERGIA SA	-	BR	8.22%
CENTRAIS ELETRICAS BRASILIER	-	BR	7.37%
TELEFONICA BRASIL S.A.	-	BR	5.76%
BANCO DO BRASIL S.A.	-	BR	5.72%
BB SEGURIDADE PARTICIPACOES	-	BR	5.59%
ENERGISA SA-UNITS	-	BR	3.97%
CIA ENERGETICA MINAS GER-PRF	-	BR	3.73%
TIM SA	-	BR	3.42%
Subtotal			78.67%

Best Performing Components	YTD	1 Day	
CAIXA SEGURIDADE PARTICIPACO	18.93%	0.86%	
CIA ENERGETICA MINAS GER-PRF	12.49%	0.72%	
TIM SA	64.27%	0.26%	
BB SEGURIDADE PARTICIPACOES	17.83%	0.15%	
ITAU UNIBANCO HLDG (MULTIPLO) PFD	51.25%	0.01%	

Worst Performing Components	YTD	1 Day	
BANCO DO BRASIL S.A.	3.12%	-2.62%	
EQUATORIAL ENERGIA SA	49.03%	-1.41%	
ENGIE BRASIL SA	28.68%	-1.07%	
ALUPAR INVESTIMENTO SA-UNIT	33.51%	-1.05%	
BANCO SANTANDER BRASIL SA UNITS	36.37%	-0.96%	

^{*}Companies incorporated outside of a certain region or country that generate at least 50.00% of their revenues (or, where applicable, have at least 50.00% of their assets) in that region or country.



MarketVector[™] Brazil BESST Quality (BRL) Index

Symbols

	Symbol	ISIN	WKN	Sedol	Bloomberg	Reuters	Telekurs
Price Return	MVBEST	DE000SL0QMF4	SLOQMF	BS6V8X1	MVBEST	.MVBEST	144955892
Total Return Net	MVBESTTR	DE000SL0QMG2	SLOQMG	BS6V8Y2	MVBESTTR	.MVBESTTR	144955900
Total Return Gross	MVBESTTG	DE000SL0QMH0	SLOQMH	BS6V905	MVBESTTG	.MVBESTTG	144955904

For further information visit www.marketvector.com

Nothing on this factsheet shall be considered a solicitation to buy or an offer to sell a security, or any other product or service, to any person in any jurisdiction where such offer, solicitation, purchase or sale would be unlawful under the laws of such jurisdiction. Neither MarketVector Indexes GmbH nor any of its licensors makes any warranties or representations, express or implied, to the user with respect to any of the data contained herein. The data is provided for informational purposes only, and the Company shall not be responsible or liable for the accuracy, usefulness or availability of any information transmitted or made available through it. The MarketVectorTM family of indexes (MarketVectorTM, Bluestar[®], MVIS[®]) is protected through various intellectual property rights and unfair competition and misappropriation laws. MVIS[®] is a registered trademark of Van Eck Associates Corporation that has been licensed to MarketVector Indexes GmbH. MarketVectorTM and MarketVector Indexes of mbH. You require a licence to launch any product whose performance is linked to the value of a particular MarketVectorTM Index and for all use of the MarketVectorTM name or name of the MarketVectorTM lndex in the marketing of the product.