

## MVIS® Global Bionic Healthcare ESG Index

The MVIS® Global Bionic Healthcare ESG Index (MVBION) tracks the performance of the largest and most liquid companies in medical/dental or vision-related implants, bioprinting, or prosthesis. MVBION covers at least 90% of the investable universe.

### **Key Features**



### Size and Liquidity Requirements

Full MCap of at least 150 mln USD. Three month average-daily-trading volume of at least 1 mln USD at a review and also at the previous two reviews. At least 250,000 shares traded per month over the last six months at a review and also at the previous two reviews.

#### **Pure-Play**

Companies have to generate at least 50% revenues from bionic healthcare.

### Diversification

Company weightings are capped at 10%.

### Review

Quarterly.

### Index Data

INDEX PARAM	METERS		
Launch Date	09 Feb 2022	Components	25
Туре	Sector	Volatility (250 days)	17.32
Currency	USD	Full MCap bn USD	456.47
Base Date	31 Dec 2020	Float MCap bn USD	349.38
Base Value	1,000.00	Correlation* (250 days)	0.69
		* iCTOVY Clabal Brookthrough Ha	althaara

<sup>\*</sup> iSTOXX Global Breakthrough Healthcare

FUNDAMENTALS*	
Price/Earnings Trailing	160.50
Price/Book	4.24
Price/Sales	4.33
Price/Cash Flow	23.40
Dividend Yield	0.78
f 21 M 2025	

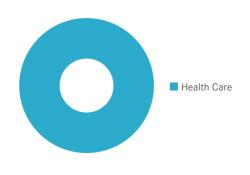
<sup>\*</sup> as of 31 Mar 2025

ANNUALISED PERFORMANCE*		
1 Month	-4.98%	
1 Year	-12.30%	
3 Years	-6.00%	
5 Years	-	
Since Inception	-4.49%	

<sup>\*</sup> Total Return Net Index

## Sector Weightings

Sector	Count	Weight
Health Care	25	100.00%

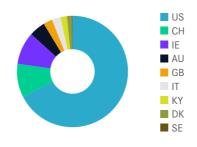


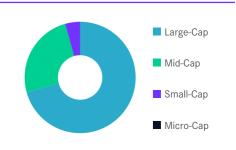


# MVIS® Global Bionic Healthcare ESG Index

## Country and Size Weightings

,		<u> </u>			
Country	Count	Weight			
United States	16	67.52%			
Switzerland	2	9.69%			
Ireland	1	9.47%			
Australia	1	4.68%			
United Kingdom	1	2.64%			
Italy	1	2.53%			
Cayman Islands	1	1.87%			
Denmark	1	1.37%			
Sweden	1	0.23%			





Size	Count	Weight
Large-Cap ( > 6 bn)	12	70.67%
Mid-Cap (1.5 bn - 6 bn)	9	24.97%
Small-Cap (0.2 bn - 1.5 bn)	4	4.36%
Micro-Cap (0.0 bn - 0.2 bn)	0	0.00%

## Index Components

Top Components by Weight	Country	Weight
EDWARDS LIFESCIENCES CORP	US	10.64%
STRYKER CORP	US	10.15%
MEDTRONIC PLC	IE	9.47%
DEXCOM INC	US	7.35%
ZIMMER BIOMET HOLDINGS INC	US	5.71%
INSULET CORP	US	4.99%
STRAUMANN HOLDING AG	CH	4.91%
SONOVA HOLDING AG	CH	4.78%
COCHLEAR LTD	AU	4.68%
GLOBUS MEDICAL INC	US	3.98%
TRANSMEDICS GROUP INC	US	3.63%
INTEGER HOLDINGS CORP	US	3.01%
Subtotal		73.30%

Best Performing Components	YTD	5.23%	
XVIVO PERFUSION AB	-31.07%	5.23%	
LEMAITRE VASCULAR INC	-2.58%	3.93%	
MICROPORT SCIENTIFIC CORP	9.98%	3.67%	
ENVISTA HOLDINGS CORP	-18.51%	3.63%	
DEMANT A/S	-4.37%	3.52%	

Worst Performing Components	YTD	1 Day
INSPIRE MEDICAL SYSTEMS INC	-19.96%	-0.23%
EDWARDS LIFESCIENCES CORP	-4.82%	-0.20%
SONOVA HOLDING AG	-10.73%	0.25%
MEDTRONIC PLC	5.68%	0.46%
DEXCOM INC	-14.03%	0.80%

## Symbols

	Symbol	ISIN	WKN	Sedol	Bloomberg	Reuters	Telekurs
Price Return	MVBION	DE000SL0FCS1	SLOFCS	BPLFDV0	MVBION	.MVBION	116569127
Total Return Net	MVBIONTR	DE000SL0FCT9	SLOFCT	BPLFDW1	MVBIONTR	.MVBIONTR	116571666
Total Return Gross	-	-	-	-	-	-	-



## MVIS® Global Bionic Healthcare ESG Index

For further information visit www.marketvector.com

Nothing on this factsheet shall be considered a solicitation to buy or an offer to sell a security, or any other product or service, to any person in any jurisdiction where such offer, solicitation, purchase or sale would be unlawful under the laws of such jurisdiction. Neither MarketVector Indexes GmbH nor any of its licensors makes any warranties or representations, express or implied, to the user with respect to any of the data contained herein. The data is provided for informational purposes only, and the Company shall not be responsible or liable for the accuracy, usefulness or availability of any information transmitted or made available through it. The MarketVector<sup>TM</sup> family of indexes (MarketVector<sup>TM</sup>, Bluestar<sup>®</sup>), MVIS<sup>®</sup>) is protected through various intellectual property rights and unfair competition and misappropriation laws. MVIS<sup>®</sup> is a registered trademark of Van Eck Associates Corporation that has been licensed to MarketVector Indexes GmbH. MarketVector<sup>TM</sup> and MarketVector Indexes<sup>TM</sup> are pending trademarks of Van Eck Associates Corporation. BlueStar<sup>®</sup>, BlueStar Indexes<sup>®</sup>, BIGI<sup>®</sup> and BIGITech<sup>®</sup> are trademarks of MarketVector Indexes GmbH. You require a licence to launch any product whose performance is linked to the value of a particular MarketVector<sup>TM</sup> Index and for all use of the MarketVector<sup>TM</sup> name or name of the MarketVector<sup>TM</sup> Index in the marketing of the product.