

MarketVector™ Bioproduction Tech and Tools ESG Index

The MarketVector™ Bioproduction Tech and Tools ESG Index tracks the performance of the largest and most liquid global companies involved in the development of technologies, tools, materials, and processes related to the development or manufacture of biopharmaceuticals. This is a modified market cap-weighted index, and includes companies that generate at least 50% of their revenue from bioproduction and the following products and services related to the bioproduction industry: laboratory technologies, contract research, contract manufacturing, and clinical diagnostics. MVBIOP covers at least 98% of the investable universe and adheres to ESG criteria.

Key Features



Size and Liquidity Requirements

Full MCap of at least 150 mln USD. Three month average-daily-trading volume of at least 1 mln USD at a review and also at the previous two reviews. At least 250,000 shares traded per month over the last six months at a review and also at the previous two reviews.

Universe

Companies have to generate at least 50% revenues from products and services related to the bioproduction industry.

Diversification

Company weights are capped at 5%.

Review

Quarterly.

Index Data

INDEX PARAM	METERS		
Launch Date	22 May 2023	Components	50
Туре	Sector	Volatility (250 days)	23.41
Currency	EUR	Full MCap bn USD	652.90
Base Date	31 Dec 2015	Float MCap bn USD	484.67
Base Value	1,000.00	Correlation* (250 days)	0.52

^{*} MSCI ACWI Biotechnology

FUNDAMENTALS*	
Price/Earnings Trailing	-60.12
Price/Book	2.79
Price/Sales	3.28
Price/Cash Flow	18.03
Dividend Yield	0.37
500 4 . 0005	

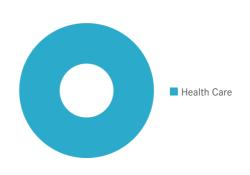
^{*} as of 30 Apr 2025

ANNUALISED PERFORMANCE*			
1 Month	6.31%		
1 Year	-21.12%		
3 Years	-9.33%		
5 Years	-3.18%		
Since Inception	7.37%		

^{*} Total Return Net Index

Sector Weightings

Sector	Cou	ınt	Weight
Health Care		50	100.00%

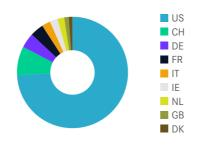


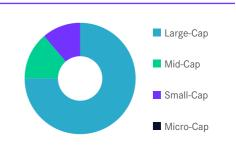


MarketVector[™] Bioproduction Tech and Tools ESG Index

Country and Size Weightings

Switzerland 3 8.37% Germany 3 4.32% France 2 3.96% Italy 2 2.48% Ireland 1 2.31% Netherlands 1 1.95% United Kingdom 1 1.31%	Country	Count	Weight
Germany 3 4.32% France 2 3.96% Italy 2 2.48% Ireland 1 2.31% Netherlands 1 1.95% United Kingdom 1 1.31%	United States	36	74.21%
France 2 3.96% Italy 2 2.48% Ireland 1 2.31% Netherlands 1 1.95% United Kingdom 1 1.31%	Switzerland	3	8.37%
Italy 2 2.48% Ireland 1 2.31% Netherlands 1 1.95% United Kingdom 1 1.31%	Germany	3	4.32%
Ireland 1 2.31% Netherlands 1 1.95% United Kingdom 1 1.31%	France	2	3.96%
Netherlands 1 1.95% United Kingdom 1 1.31%	Italy	2	2.48%
United Kingdom 1 1.31%	Ireland	1	2.31%
	Netherlands	1	1.95%
Denmark 1 1.08%	United Kingdom	1	1.31%
	Denmark	1	1.08%





Size	Count	Weight
Large-Cap (> 6 bn)	26	75.01%
Mid-Cap (1.5 bn - 6 bn)	12	13.75%
Small-Cap (0.2 bn - 1.5 bn)	12	11.23%
Micro-Cap (0.0 bn - 0.2 bn)	0	0.00%

Index Components

Top Components by Weight		Weight
LONZA GROUP AG	СН	5.85%
DANAHER CORP	US	5.00%
AGILENT TECHNOLOGIES INC	US	4.96%
THERMO FISHER SCIENTIFIC INC	US	4.20%
METTLER-TOLEDO INTL	US	4.13%
NATERA INC	US	3.95%
LABCORP HOLDINGS INC	US	3.73%
IQVIA HOLDINGS INC	US	3.72%
QUEST DIAGNOSTICS INC	US	3.59%
WATERS CORP	US	3.46%
WEST PHARMACEUTICAL SERVICES INC	US	2.95%
ILLUMINA INC	US	2.65%
Subtotal		48.20%

Best Performing Components	YTD	1 Day	
CAREDX INC	-18.08%	8.94%	
GENEDX HOLDINGS CORP	-11.12%	7.39%	
BIOLIFE SOLUTIONS INC	-9.13%	7.28%	
TEMPUS AI INC	93.99%	4.62%	
AVANTOR INC	-36.36%	4.44%	

Worst Performing Components	YTD	1 Day	
BACHEM HOLDING AG-REG B	-0.43%	-1.12%	
OXFORD NANOPORE TECHNOLOGIES PLC	4.28%	-0.66%	
SCHOTT PHARMA AG& CO KGAA	11.66%	-0.09%	
OPKO HEALTH INC	-9.52%	0.00%	
SARTORIUS AG PREF	15.93%	0.33%	

Symbols

	Symbol	ISIN	WKN	Sedol	Bloomberg	Reuters	Telekurs
Price Return	MVBIOP	DE000SL0HER5	SLOHER	BLCW7X2	MVBIOP	.MVBIOP	126997722
Total Return Net	MVBIOPTR	DE000SL0HES3	SLOHES	BLCW7Y3	MVBIOPTR	.MVBIOPTR	126998299
Total Return Gross	-	-	-	-	-	-	-



MarketVector[™] Bioproduction Tech and Tools ESG Index

For further information visit www.marketvector.com

Nothing on this factsheet shall be considered a solicitation to buy or an offer to sell a security, or any other product or service, to any person in any jurisdiction where such offer, solicitation, purchase or sale would be unlawful under the laws of such jurisdiction. Neither MarketVector Indexes GmbH nor any of its licensors makes any warranties or representations, express or implied, to the user with respect to any of the data contained herein. The data is provided for informational purposes only, and the Company shall not be responsible or liable for the accuracy, usefulness or availability of any information transmitted or made available through it. The MarketVectorTM family of indexes (MarketVectorTM, Bluestar[®]), MVIS[®]) is protected through various intellectual property rights and unfair competition and misappropriation laws. MVIS[®] is a registered trademark of Van Eck Associates Corporation that has been licensed to MarketVector Indexes GmbH. MarketVectorTM and MarketVector IndexesTM are pending trademarks of Van Eck Associates Corporation. BlueStar[®], BlueStar Indexes[®], BIGI[®] and BIGITech[®] are trademarks of MarketVector Indexes GmbH. You require a licence to launch any product whose performance is linked to the value of a particular MarketVectorTM Index and for all use of the MarketVectorTM name or name of the MarketVectorTM Index in the marketing of the product.