

MarketVector[™] Global Defense Industry Index

The MarketVector™ Global Defense Industry Index tracks the performance of companies that are involved in serving national defense industries.

Key Features



Size and Liquidity Requirements

Full MCap of at least 1bn USD. Three month average-daily-trading volume of at least 1 mln USD at a review and also at the previous two reviews. At least 250,000 shares traded per month over the last six months at a review and also at the previous two reviews.

Pure-Play

Companies must derive at least 50% of revenues from the military or defense industries.

Diversification

Company weightings are capped at 8%.

Review

Quarterly

Index Data

INDEX PARAM	METERS		
Launch Date	31 Jan 2023	Components	28
Туре	Sector	Volatility (250 days)	21.16
Currency	USD	Full MCap bn USD	723.75
Base Date	31 Dec 2020	Float MCap bn USD	483.31
Base Value	1,000.00	Correlation* (250 days)	0.78

^{*} MSCI AC World/Aerospace & Defense

FUNDAMENTALS*	
Price/Earnings Trailing	25.15
Price/Book	4.03
Price/Sales	1.64
Price/Cash Flow	16.43
Dividend Yield	0.93
f 21 M 2025	

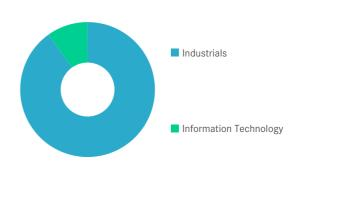
^{*} as of 31 Mar 2025

ANNUALISED PERFORMANCE*			
1 Month	6.79%		
1 Year	58.80%		
3 Years	34.67%		
5 Years	-		
Since Inception	24.46%		
* T . I S			

^{*} Total Return Net Index

Sector Weightings

Sector	Count	Weight
Industrials	26	90.14%
Information Technology	2	9.86%

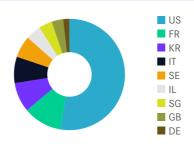


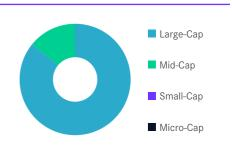


MarketVector[™] Global Defense Industry Index

Country and Size Weightings

Country	Count	Weight
United States	17	52.68%
France	2	11.21%
South Korea	2	8.60%
Italy	1	7.68%
Sweden	1	6.31%
Israel	1	4.44%
Singapore	1	3.89%
United Kingdom	2	3.36%
Germany	1	1.83%





Size	Count	Weight
Large-Cap (> 6 bn)	18	85.92%
Mid-Cap (1.5 bn - 6 bn)	10	14.08%
Small-Cap (0.2 bn - 1.5 bn)	0	0.00%
Micro-Cap (0.0 bn - 0.2 bn)	0	0.00%

Index Components

Top Components by Weight	Country	Weight
PALANTIR TECHNOLOGIES INC	US	8.88%
THALES SA	FR	8.04%
LEONARDO SPA	IT	7.68%
HANWHA AEROSPACE CO LTD	KR	7.17%
RTX CORPORATION	US	6.92%
LEIDOS HOLDINGS INC	US	6.81%
SAAB AB CLASS B	SE	6.31%
BOOZ ALLEN HAMILTON HOLDING CORP	US	5.30%
CURTISS-WRIGHT CORP	US	4.67%
ELBIT SYSTEMS LTD	IL	4.44%
SINGAPORE TECH ENGINEERING	SG	3.89%
CACI INTERNATIONAL INC -CL A	US	3.32%
Subtotal		73.42%

Best Performing Components	YTD	1 Day	
PALANTIR TECHNOLOGIES INC	33.31%	7.27%	
RTX CORPORATION	4.47%	5.74%	
BABCOCK INTERNATIONAL GROUP PLC	67.08%	4.57%	
AMENTUM HOLDINGS INC	-6.09%	3.13%	
KRATOS DEFENSE & SECURITY SOLUTIONS	24.94%	2.62%	

Worst Performing Components	YTD	1 Day
HENSOLDT AG	99.36%	-4.90%
SAAB AB CLASS B	107.75%	-4.75%
SINGAPORE TECH ENGINEERING	57.87%	-4.10%
KOREA AEROSPACE INDUSTRIES LTD ORD	52.69%	-3.41%
LEONARDO SPA	85.36%	-2.87%

Symbols

	Symbol	ISIN	WKN	Sedol	Bloomberg	Reuters	Telekurs
Price Return	MVDEF	DE000SL0G367	SL0G36	BPVCFG0	MVDEF	.MVDEF	124280424
Total Return Net	MVDEFTR	DE000SL0G375	SL0G37	BPVCFQ0	MVDEFTR	.MVDEFTR	124280428
Total Return Gross	-	-	-	-	-	-	-



MarketVector[™] Global Defense Industry Index

For further information visit www.marketvector.com

Nothing on this factsheet shall be considered a solicitation to buy or an offer to sell a security, or any other product or service, to any person in any jurisdiction where such offer, solicitation, purchase or sale would be unlawful under the laws of such jurisdiction. Neither MarketVector Indexes GmbH nor any of its licensors makes any warranties or representations, express or implied, to the user with respect to any of the data contained herein. The data is provided for informational purposes only, and the Company shall not be responsible or liable for the accuracy, usefulness or availability of any information transmitted or made available through it. The MarketVectorTM family of indexes (MarketVectorTM, Bluestar[®]), MVIS[®]) is protected through various intellectual property rights and unfair competition and misappropriation laws. MVIS[®] is a registered trademark of Van Eck Associates Corporation that has been licensed to MarketVector Indexes GmbH. MarketVectorTM and MarketVector IndexesTM are pending trademarks of Van Eck Associates Corporation. BlueStar[®], BlueStar Indexes[®], BIGI[®] and BIGITech[®] are trademarks of MarketVector Indexes GmbH. You require a licence to launch any product whose performance is linked to the value of a particular MarketVectorTM Index and for all use of the MarketVectorTM name or name of the MarketVectorTM Index in the marketing of the product.