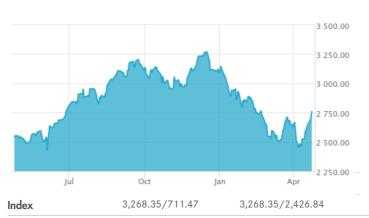


MVIS® Digital India Index

The MVIS® Digital India Index (MVDIND) tracks the performance of the largest and most liquid digital companies in India. The index is a modified market cap-weighted index and includes pure-play exposure to Indian companies operating in the fields of technology, telecommunications, and internet applications. MVDIND covers at least 95% of the investable universe.

Key Features



Size and Liquidity Requirements

Full MCap of at least 150 mln USD. Three month average-daily-trading volume of at least 1 mln USD at a review and also at the previous two reviews. At least 250,000 shares traded per month over the last six months at a review and also at the previous two reviews.

Pure-Play

Index includes Indian companies involved in the technology, electronic commerce, and telecommunications sectors.

Diversification

Company weightings are capped at 8%.

Review

Quarterly.

Index Data

INDEX PARAM			
Launch Date	28 Dec 2021	Components	45
Туре	Sector	Volatility (250 days)	18.82
Currency	USD	Full MCap bn USD	882.12
Base Date	31 Dec 2015	Float MCap bn USD	410.06
Base Value	1,000.00	Correlation* (250 days)	0.87
		* 14001 11:- 1141	

^{*} MSCI India IMI

FUNDAMENTALS*	
Price/Earnings Trailing	49.67
Price/Book	5.43
Price/Sales	4.05
Price/Cash Flow	22.52
Dividend Yield	1.10
f 21 M 2025	

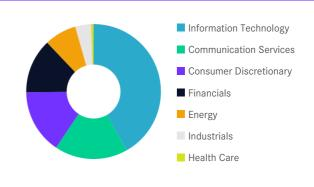
^{*} as of 31 Mar 2025

ANNUALISED PERFORMANCE*				
1 Month	3.70%			
1 Year	8.16%			
3 Years	7.20%			
5 Years	25.82%			
Since Inception	11.52%			

^{*} Total Return Net Index

Sector Weightings

Sector	Count	Weight
Information Technology	18	41.81%
Communication Services	8	17.58%
Consumer Discretionary	4	15.42%
Financials	8	13.10%
Energy	1	7.71%
Industrials	5	3.78%
Health Care	1	0.61%

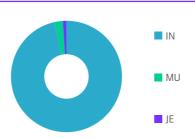


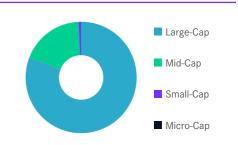


MVIS® Digital India Index

Country and Size Weightings

Country	Count	Weight
India	43	96.46%
Mauritius	1	2.49%
Jersey	1	1.05%





Size	Count	Weight
Large-Cap (> 6 bn)	21	80.88%
Mid-Cap (1.5 bn - 6 bn)	22	18.36%
Small-Cap (0.2 bn - 1.5 bn)	2	0.76%
Micro-Cap (0.0 bn - 0.2 bn)	0	0.00%

Index Components

Top Components by Weight	Country	Weight
RELIANCE INDS-SPONS GDR 144A	IN	7.71%
BHARTI AIRTEL LTD	IN	7.52%
INFOSYS LTD	IN	6.85%
ETERNAL LTD	IN	6.55%
TATA CONSULTANCY SVCS LTD	IN	5.93%
HCL TECHNOLOGIES LTD	IN	5.34%
JIO FINANCIAL SERVICES LTD	IN	4.38%
TECH MAHINDRA LTD	IN	4.32%
WIPRO LTD-ADR	IN	3.80%
PB FINTECH LTD	IN	3.52%
DIXON TECHNOLOGIES INDIA LTD	IN	3.40%
INFO EDGE INDIA LTD	IN	3.23%
Subtotal		62.54%

Best Performing Components	YTD	1 Day
HCL TECHNOLOGIES LTD	-15.87%	7.42%
INVENTURUS KNOWLEDGE SOLUTIONS ORD	-20.60%	6.65%
COFORGE LTD	-23.11%	6.04%
REDINGTON LTD	19.40%	5.96%
MOTILAL OSWAL FINANCIAL SERV	-18.66%	5.94%

Worst Performing Components	YTD	1 Day
PB FINTECH LTD	-20.79%	-2.23%
KAYNES TECHNOLOGY INDIA LTD	-19.93%	-1.13%
TATA COMMUNICATIONS LTD	-6.81%	-1.12%
MAKEMYTRIP LTD	-8.15%	-0.98%
ANGEL ONE LTD	-13.59%	-0.88%

Symbols

	Symbol	ISIN	WKN	Sedol	Bloomberg	Reuters	Telekurs
Price Return	MVDIND	DE000SL0EY26	SL0EY2	BLBLJ01	MVDIND	.MVDIND	115605858
Total Return Net	MVDINDTR	DE000SL0EY34	SL0EY3	BLBLJ12	MVDINDTR	.MVDINDTR	115605860
Total Return Gross	-	-	-	-	-	-	-



MVIS® Digital India Index

For further information visit www.marketvector.com

Nothing on this factsheet shall be considered a solicitation to buy or an offer to sell a security, or any other product or service, to any person in any jurisdiction where such offer, solicitation, purchase or sale would be unlawful under the laws of such jurisdiction. Neither MarketVector Indexes GmbH nor any of its licensors makes any warranties or representations, express or implied, to the user with respect to any of the data contained herein. The data is provided for informational purposes only, and the Company shall not be responsible or liable for the accuracy, usefulness or availability of any information transmitted or made available through it. The MarketVectorTM family of indexes (MarketVectorTM, Bluestar[®]), MVIS[®]) is protected through various intellectual property rights and unfair competition and misappropriation laws. MVIS[®] is a registered trademark of Van Eck Associates Corporation that has been licensed to MarketVector Indexes GmbH. MarketVectorTM and MarketVector IndexesTM are pending trademarks of Van Eck Associates Corporation. BlueStar[®], BlueStar Indexes[®], BIGI[®] and BIGITech[®] are trademarks of MarketVector Indexes GmbH. You require a licence to launch any product whose performance is linked to the value of a particular MarketVectorTM Index and for all use of the MarketVectorTM name or name of the MarketVectorTM Index in the marketing of the product.