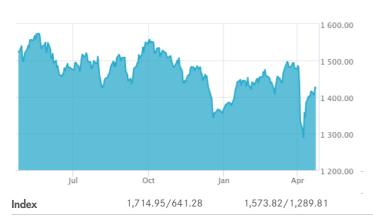


MarketVector[™] Global Natural Resources Index

The MarketVector[™] Global Natural Resources Index (MVGNR) tracks the performance of companies whose revenue primarily sources from natural resources. These resources encompass a broad spectrum of raw materials and commodities, including metals, energy sources, and agricultural products.

Key Features



Size and Liquidity Requirements

Full MCap of at least 500 mln USD. Three month average-daily-trading volume of at least 1 mln USD at a review and also at the previous two reviews. At least 250,000 shares traded per month over the last six months at a review and also at the previous two reviews.

Universe

Companies have to generate at least 50% revenues from natural resources.

Diversification

Company weightings are capped at 5%.

Review

Semi-annually in March and September with quarterly rebalances.

Index Data

INDEX PARAM	METERS		
Launch Date	17 Nov 2023	Components	106
Туре	Hard Asset	Volatility (250 days)	16.50
Currency	USD	Full MCap bn USD	4,347.47
Base Date	31 Dec 2014	Float MCap bn USD	3,220.68
Base Value	1,000.00	Correlation* (250 days)	0.00
		*	

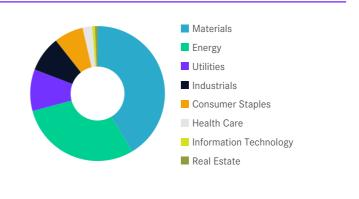
FUNDAMENTALS*	
Price/Earnings Trailing	18.87
Price/Book	1.58
Price/Sales	1.05
Price/Cash Flow	7.22
Dividend Yield	3.21
as of 31 Mar 2025	

ANNUALISED PERFORMANCE*				
1 Month	-3.85%			
1 Year	-6.01%			
3 Years	-3.87%			
5 Years	11.11%			
Since Inception	3.49%			

^{*} Total Return Net Index

Sector Weightings

Sector	Count	Weight
Materials	50	41.42%
Energy	31	29.42%
Utilities	7	9.96%
Industrials	7	8.60%
Consumer Staples	7	7.02%
Health Care	1	2.28%
Information Technology	2	0.68%
Real Estate	1	0.61%

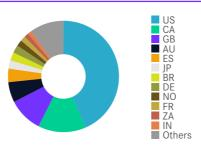


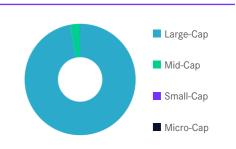


MarketVector[™] Global Natural Resources Index

Country and Size Weightings

•	•	
Country	Count	Weight
United States	39	43.49%
Canada	17	13.92%
United Kingdom	6	10.05%
Australia	6	5.91%
Spain	1	3.91%
Japan	4	2.44%
Brazil	4	2.35%
Germany	1	2.28%
Norway	3	1.83%
France	1	1.50%
South Africa	3	1.36%
India	1	1.09%
Others	20	9.87%





Size	Count	Weight
Large-Cap (> 6 bn)	96	97.11%
Mid-Cap (1.5 bn - 6 bn)	10	2.89%
Small-Cap (0.2 bn - 1.5 bn)	0	0.00%
Micro-Cap (0.0 bn - 0.2 bn)	0	0.00%

Index Components

Top Components by Weight	Country	Weight
EXXON MOBIL CORP	US	4.96%
DEERE & CO	US	4.89%
SHELL PLC-W/I-ADR	GB	4.83%
CHEVRON CORP	US	4.52%
NEXTERA ENERGY INC	US	4.33%
IBERDROLA SA	ES	3.91%
CORTEVA INC	US	3.30%
BHP GROUP LTD	AU	3.28%
BAYER AG	DE	2.28%
NUTRIEN LTD	CA	2.26%
AGNICO-EAGLE MINES	CA	2.15%
RIO TINTO PLC-SPON ADR	GB	2.13%
Subtotal		42.84%

Best Performing Components	YTD	1 Day
ANTOFAGASTA PLC	12.98%	6.17%
CAMECO CORP	-18.12%	4.75%
STEEL DYNAMICS INC	7.81%	4.34%
ARCELORMITTAL-NY REGISTERED	24.90%	4.03%
UNITED STATES STEEL CORP	23.70%	3.47%

Worst Performing Components	YTD	1 Day
EVOLUTION MINING LTD	71.93%	-10.66%
NORTHERN STAR RESOURCES LTD	41.54%	-9.28%
ANGLOGOLD ASHANTI PLC	86.30%	-7.43%
HARMONY GOLD MNG-SPON ADR	96.34%	-5.76%
GOLD FIELDS LTD-SPONS ADR	70.75%	-5.09%

Symbols

	Symbol	ISIN	WKN	Sedol	Bloomberg	Reuters	Telekurs
Price Return	MVGNR	DE000SL0KBN4	SLOKBN	BNDSDL3	MVGNR	.MVGNR	130659274
Total Return Net	MVGNRTR	DE000SL0KBP9	SLOKBP	BNDSDM4	MVGNRTR	.MVGNRTR	130659284
Total Return Gross	-	-	-	-	-	-	-



MarketVector[™] Global Natural Resources Index

For further information visit www.marketvector.com

Nothing on this factsheet shall be considered a solicitation to buy or an offer to sell a security, or any other product or service, to any person in any jurisdiction where such offer, solicitation, purchase or sale would be unlawful under the laws of such jurisdiction. Neither MarketVector Indexes GmbH nor any of its licensors makes any warranties or representations, express or implied, to the user with respect to any of the data contained herein. The data is provided for informational purposes only, and the Company shall not be responsible or liable for the accuracy, usefulness or availability of any information transmitted or made available through it. The MarketVectorTM family of indexes (MarketVectorTM, Bluestar[®]), MVIS[®]) is protected through various intellectual property rights and unfair competition and misappropriation laws. MVIS[®] is a registered trademark of Van Eck Associates Corporation that has been licensed to MarketVector Indexes GmbH. MarketVectorTM and MarketVector IndexesTM are pending trademarks of Van Eck Associates Corporation. BlueStar[®], BlueStar Indexes[®], BIGI[®] and BIGITech[®] are trademarks of MarketVector Indexes GmbH. You require a licence to launch any product whose performance is linked to the value of a particular MarketVectorTM Index and for all use of the MarketVectorTM name or name of the MarketVectorTM Index in the marketing of the product.