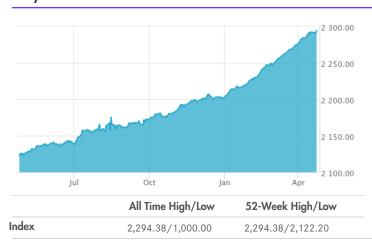


MarketVector[™] Brazil Treasury 760 Day Target Duration Index

The MarketVector™ Brazil Treasury 760 Day Target Duration Index (MVLFTB) is designed to track the performance of floating rate and inflation-linked Brazilian Sovereign Bonds.

Key Features



Maturity

Bonds should have a minimum of 12 months remaining to maturity to be included in the index.

Bonds that are already in the index should have a minimum of 6 months remaining to maturity.

Weighting Cap

NTN-B weight calculated by dividing 760 by its duration in days. Remaining weight distributed to the selected LFTs on a pro-rata basis.

Review

Monthly.

Index Data

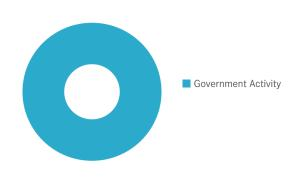
INDEX PARAMETERS	
Launch Date	29 Aug 2024
Туре	Bond
Currency	BRL
Base Date/Base Value	31 Dec 2015 / 1,000.00
Components	14
Market Value bn USD	0.00

DESCRIPTIVES	
Average Yield to Maturity	7.45
Average Modified Duration	12.84
Average Years to Maturity	35.34
Average Coupon	6.00
Yield to Worst	7.45
Current Yield	1.62

PERFORMANO	CE		
1 Day	0.14%	1 Year	8.03%
MTD	1.17%	3 Years	10.99%
3MTD	0.77%	5 Years	8.24%
YTD	4.21%	Since Inception	9.32%
Absolute		Annualised	

Sector Weightings

Sector	Count	Weight
Government Activity	14	100.00%

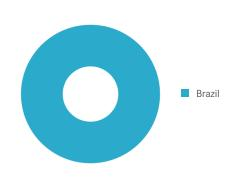




MarketVector[™] Brazil Treasury 760 Day Target Duration Index

Country Weightings

	0	0		
Country			Count	Weight
Brazil			14	100.00%



Index Components

Top Components by Weight	Coupon	Maturity	Country	Weight
GOVERNMENT OF BRAZIL	0.00%	01 Mar 2027	BR	13.53%
GOVERNMENT OF BRAZIL	0.00%	01 Sep 2027	BR	11.53%
GOVERNMENT OF BRAZIL	6.00%	15 Aug 2060	BR	8.84%
GOVERNMENT OF BRAZIL	0.00%	01 Mar 2029	BR	8.75%
GOVERNMENT OF BRAZIL	0.00%	01 Mar 2026	BR	8.53%
GOVERNMENT OF BRAZIL	0.00%	01 Sep 2029	BR	7.75%
GOVERNMENT OF BRAZIL	0.00%	01 Mar 2028	BR	6.87%
GOVERNMENT OF BRAZIL	0.00%	01 Sep 2028	BR	6.41%
GOVERNMENT OF BRAZIL	0.00%	01 Mar 2030	BR	6.39%
GOVERNMENT OF BRAZIL	0.00%	01 Sep 2030	BR	5.20%
GOVERNMENT OF BRAZIL	0.00%	01 Jun 2030	BR	4.75%
GOVERNMENT OF BRAZIL	0.00%	01 Sep 2026	BR	4.14%
Subtotal				92.69%

Credit Rating	Count	Weight
High Yield	10	75.91%
Investment Grade	-	-
Not rated	4	24.09%

Maturity Breakdown	Count	Weight
0 - 3 Years	5	44.61%
3 - 5 Years	4	29.30%
5 - 7 Years	4	17.26%
7 - 10 Years	-	-
10 - 15 Years	-	-
15 - 20 Years	-	-
20+ Years	1	8.84%

${\sf Symbols}$

	Symbol	ISIN	WKN	Sedol	Bloomberg	Reuters	Telekurs
-	-	-	-	-	-	-	-
-	-	-	-	-	-	-	-
Total Return Gross	MVLFTB	DE000SL0EL70	SL0EL7	None	MVLFTB	.MVLFTB	137821623



MarketVector[™] Brazil Treasury 760 Day Target Duration Index

Currency Weightings

Country	Count	Weight
BRL	14	100.00%

For further information visit www.marketvector.com

Nothing on this factsheet shall be considered a solicitation to buy or an offer to sell a security, or any other product or service, to any person in any jurisdiction where such offer, solicitation, purchase or sale would be unlawful under the laws of such jurisdiction. Neither MarketVector Indexes GmbH nor any of its licensors makes any warranties or representations, express or implied, to the user with respect to any of the data contained herein. The data is provided for informational purposes only, and the Company shall not be responsible or liable for the accuracy, usefulness or availability of any information transmitted or made available through it. The MarketVectorTM family of indexes (MarketVectorTM, Bluestar[®], MVIS[®]) is protected through various intellectual property rights and unfair competition and misappropriation laws. MVIS[®] is a registered trademark of Van Eck Associates Corporation that has been licensed to MarketVector Indexes GmbH. MarketVector Indexes MarketVector Indexes GmbH. You require a licence to launch any product whose performance is linked to the value of a particular MarketVectorTM Index and for all use of the MarketVectorTM name or name of the MarketVectorTM lindex in the marketing of the product.