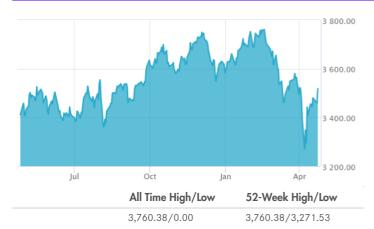


MVIS® Australia Equal Weight (AUD) Index

The MVIS® Australia Equal Weight Index (MVMVW) tracks the performance of the largest and most liquid companies incorporated in Australia and listed on the Australian Stock Exchange (ASX), employing an equal weighting scheme. The index also includes non-local companies incorporated outside Australia which are listed on the ASX that generate at least 50% of their revenues in Australia. MVMVW covers at least 90% of the investable universe and is calculated in Australian Dollars.

Key Features



Size and Liquidity Requirements

Full MCap of at least 150 mln USD. Three month average-daily-trading volume of at least 1 mln USD at a review and also at the previous two reviews. At least 250,000 shares traded per month over the last six months at a review and also at the previous two reviews.

Pure-Play

Index includes non-local companies.

Diversification

Companies in the index are weighted equally.

Review

Quarterly.

Index Data

ETERS		
29 Nov 2013	Components	74
Country	Volatility (250 days)	13.35
AUD	Full MCap bn USD	2,007.10
31 Dec 2002	Float MCap bn USD	1,542.50
1,000.00	Correlation* (250 days)	0.85
	29 Nov 2013 Country AUD 31 Dec 2002	29 Nov 2013 Components Country Volatility (250 days) AUD Full MCap bn USD 31 Dec 2002 Float MCap bn USD

^{*} MSCI Australia

FUNDAMENTALS*	
Price/Earnings Trailing	30.36
Price/Book	1.89
Price/Sales	1.61
Price/Cash Flow	11.31
Dividend Yield	3.39
*	

^{*} as of 31 Mar 2025

ANNUALISED PERFORMANCE*		
1 Month	-0.90%	
1 Year	1.62%	
3 Years	2.74%	
5 Years	9.96%	
Since Inception	-	

^{*} Total Return Net Index

Sector Weightings

Sector	Count	Weight	Count*	Weight*	Difference
Financials	13	18.35%	13	18.35%	-0.00%
Materials	12	15.64%	12	15.64%	-0.00%
Industrials	11	15.04%	11	15.04%	-0.00%
Real Estate	7	9.62%	7	9.62%	-0.00%
Health Care	7	9.38%	7	9.38%	-0.00%
Energy	6	7.47%	6	7.47%	-0.00%
Consumer Discretionary	4	5.64%	4	5.64%	-0.00%
Consumer Staples	4	5.52%	4	5.52%	-0.00%
Communication Services	4	5.33%	4	5.33%	-0.00%
Utilities	3	4.13%	3	4.13%	-0.00%

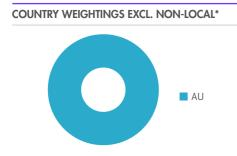


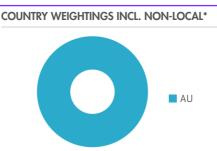
^{*} represent hypothetical values obtained excluding non-local components

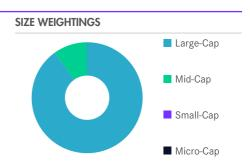


MVIS® Australia Equal Weight (AUD) Index

Country and Size Weightings







Country	(Count	Weight
Australia		74	100.00%

Country	Non-Local	Count	Weight
Australia	0	74	100.00%

Size	Count	Weight
Large-Cap (> 6 bn)	66	90.08%
Mid-Cap (1.5 bn - 6 bn)	8	9.92%
Small-Cap (0.2 bn - 1.5 bn)	0	0.00%
Micro-Cap (0.0 bn - 0.2 bn)	0	0.00%

Index Components

Top Components by Weight	Non-Loca	l Country	Weight
EVOLUTION MINING LTD	-	AU	1.70%
NORTHERN STAR RESOURCES LTD	-	AU	1.63%
LYNAS RARE EARTHS LTD	-	AU	1.55%
BANK OF QUEENSLAND LTD	-	AU	1.55%
WASHINGTON H. SOUL PATTINSON	-	AU	1.54%
JB HI-FI LTD	-	AU	1.52%
COMMONWEALTH BANK OF AUSTRAL	-	AU	1.51%
COLES GROUP LTD	-	AU	1.50%
WOOLWORTHS GROUP LTD	-	AU	1.50%
SIGMA HEALTHCARE LTD	-	AU	1.48%
ASX LTD	-	AU	1.48%
TRANSURBAN GROUP	-	AU	1.47%
Subtotal			18.42%

Best Performing Components	YTD	1 Day
TELIX PHARMACEUTICALS LTD	19.13%	12.82%
SEEK LTD	-2.90%	6.57%
SANTOS LTD	-5.46%	6.39%
WISETECH GLOBAL LTD	-27.70%	5.85%
MACQUARIE GROUP LTD	-11.08%	5.61%

Worst Performing Components	YTD	1 Day
EVOLUTION MINING LTD	71.93%	-10.66%
NORTHERN STAR RESOURCES LTD	41.54%	-9.28%
LYNAS RARE EARTHS LTD	32.18%	-7.26%
COMMONWEALTH BANK OF AUSTRAL	12.19%	-2.21%
LOTTERY CORP LTD/THE	6.71%	-1.07%

^{*}Companies incorporated outside of a certain region or country that generate at least 50.00% of their revenues (or, where applicable, have at least 50.00% of their assets) in that region or country.



MVIS® Australia Equal Weight (AUD) Index

Symbols

	Symbol	ISIN	WKN	Sedol	Bloomberg	Reuters	Telekurs
Price Return	MVMVW	DE000SLA6PR2	SLA6PR	BG7ZM14	MVMVW	.MVMVW	23174300
Total Return Net	MVMVWTR	DE000SLA6NR7	SLA6NR	BG7ZM03	MVMVWTR	.MVMVWTR	23174299
Total Return Gross	MVMVWTRG	DE000SLA6GR1	SLA6GR	BG7ZLZ1	MVMVWTRG	.MVMVWTRG	23174292

For further information visit www.marketvector.com

Nothing on this factsheet shall be considered a solicitation to buy or an offer to sell a security, or any other product or service, to any person in any jurisdiction where such offer, solicitation, purchase or sale would be unlawful under the laws of such jurisdiction. Neither MarketVector Indexes GmbH nor any of its licensors makes any warranties or representations, express or implied, to the user with respect to any of the data contained herein. The data is provided for informational purposes only, and the Company shall not be responsible or liable for the accuracy, usefulness or availability of any information transmitted or made available through it. The MarketVectorTM family of indexes (MarketVectorTM, Bluestar[®], MVIS[®]) is protected through various intellectual property rights and unfair competition and misappropriation laws. MVIS[®] is a registered trademark of Van Eck Associates Corporation that has been licensed to MarketVector Indexes GmbH. MarketVectorTM and MarketVector Indexes of mbH. You require a licence to launch any product whose performance is linked to the value of a particular MarketVectorTM Index and for all use of the MarketVectorTM name or name of the MarketVectorTM lndex in the marketing of the product.