

## MVIS® US Listed Oil Services 25 Index

The MVIS® US Listed Oil Services 25 Index (MVOIH) tracks the performance of the largest and most liquid companies in the oil services industry that are listed in the US. This is a modified market cap-weighted index, and only includes companies that generate 50% of their revenue from oil equipment, oil services, or oil drilling. MVOIH tracks the 25 largest and most heavily-traded oil service companies.

## Key Features



### Size and Liquidity Requirements

Full MCap of at least 150 mln USD. Three month average-daily-trading volume of at least 1 mln USD at a review and also at the previous two reviews. At least 250,000 shares traded per month over the last six months at a review and also at the previous two reviews.

Companies have to generate at least 50% revenues from oil services.

### Diversification

Company weightings are capped at 20%.

#### Review

Semi-annually in March and September with quarterly rebalances.

### Index Data

INDEX PARAM	METERS		
Launch Date	12 Aug 2011	Components	25
Туре	Hard Asset	Volatility (250 days)	36.36
Currency	USD	Full MCap bn USD	167.68
Base Date	29 Sep 2000	Float MCap bn USD	96.90
Base Value	1,000.00	Correlation* (250 days)	0.97
		* 4400/ 40/// 5 5 1 / 6	0 .

<sup>\*</sup> MSCI ACWI Energy Equipment & Services

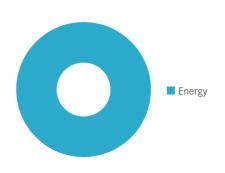
FUNDAMENTALS*	
Price/Earnings Trailing	18.49
Price/Book	1.55
Price/Sales	1.14
Price/Cash Flow	6.32
Dividend Yield	2.12
as of 31 Mar 2025	

ANNUALISED PERFORMANCE*		
1 Month	-18.99%	
1 Year	-35.55%	
3 Years	-8.97%	
5 Years	16.70%	
Since Inception	-2.85%	

<sup>\*</sup> Total Return Net Index

## Sector Weightings

Sector	(	Count	Weight
Energy		25	100.00%

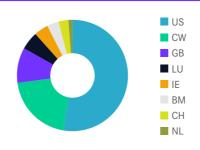


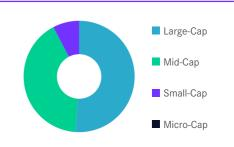


# MVIS® US Listed Oil Services 25 Index

## Country and Size Weightings

-	•	
Country	Count	Weight
United States	16	52.69%
Curacao	1	20.16%
United Kingdom	2	10.26%
Luxembourg	1	5.27%
Ireland	1	4.15%
Bermuda	2	3.44%
Switzerland	1	2.85%
Netherlands	1	1.18%





Size	Count	Weight
Large-Cap ( > 6 bn)	5	51.02%
Mid-Cap (1.5 bn - 6 bn)	12	41.29%
Small-Cap (0.2 bn - 1.5 bn)	8	7.68%
Micro-Cap (0.0 bn - 0.2 bn)	0	0.00%

## Index Components

Top Components by Weight	Country	Weight
SCHLUMBERGER NV	CW	20.16%
BAKER HUGHES CO	US	13.20%
HALLIBURTON CO	US	6.76%
TECHNIPFMC PLC	GB	5.63%
TENARIS SA-ADR	LU	5.27%
NOBLE CORP PLC	GB	4.63%
CHAMPIONX CORP	US	4.59%
NOV INC	US	4.55%
WEATHERFORD INTERNATIONAL PLC	IE	4.15%
CACTUS INC	US	3.74%
PATTERSON-UTI ENERGY INC	US	3.34%
TIDEWATER INC	US	3.01%
Subtotal		79.03%

Best Performing Components	YTD	1 Day
TRANSOCEAN LTD	-42.13%	1.40%
HELIX ENERGY SOLUTIONS GROUP	-29.08%	1.38%
SELECT WATER SOLUTIONS	-35.54%	0.95%
TIDEWATER INC	-37.71%	0.74%
LIBERTY ENERGY INC	-39.10%	0.33%

Worst Performing Components	YTD	1 Day
WEATHERFORD INTERNATIONAL PLC	-41.51%	-7.18%
BAKER HUGHES CO	-12.08%	-6.44%
CORE LABORATORIES NV	-30.23%	-2.97%
NABORS INDUSTRIES LTD	-51.57%	-2.40%
PROPETRO HOLDING CORP	-45.87%	-1.94%

## Symbols

	Symbol	ISIN	WKN	Sedol	Bloomberg	Reuters	Telekurs
Price Return	MVOIH	DE000SLA0LQ6	SLA0LQ	B3XM0Z8	MVOIH	.MVOIH	13624422
Total Return Net	MVOIHTR	DE000SLA0LR4	SLA0LR	B4QBTG3	MVOIHTR	.MVOIHTR	13624426
Total Return Gross	MVOIHTRG	DE000SLA1CG4	SLA1CG	B8S88Q3	MVOIHTRG	.MVOIHTRG	20729408



## MVIS® US Listed Oil Services 25 Index

For further information visit www.marketvector.com

Nothing on this factsheet shall be considered a solicitation to buy or an offer to sell a security, or any other product or service, to any person in any jurisdiction where such offer, solicitation, purchase or sale would be unlawful under the laws of such jurisdiction. Neither MarketVector Indexes GmbH nor any of its licensors makes any warranties or representations, express or implied, to the user with respect to any of the data contained herein. The data is provided for informational purposes only, and the Company shall not be responsible or liable for the accuracy, usefulness or availability of any information transmitted or made available through it. The MarketVector<sup>TM</sup> family of indexes (MarketVector<sup>TM</sup>, Bluestar<sup>®</sup>), MVIS<sup>®</sup>) is protected through various intellectual property rights and unfair competition and misappropriation laws. MVIS<sup>®</sup> is a registered trademark of Van Eck Associates Corporation that has been licensed to MarketVector Indexes GmbH. MarketVector<sup>TM</sup> and MarketVector Indexes<sup>TM</sup> are pending trademarks of Van Eck Associates Corporation. BlueStar<sup>®</sup>, BlueStar Indexes<sup>®</sup>, BIGI<sup>®</sup> and BIGITech<sup>®</sup> are trademarks of MarketVector Indexes GmbH. You require a licence to launch any product whose performance is linked to the value of a particular MarketVector<sup>TM</sup> Index and for all use of the MarketVector<sup>TM</sup> name or name of the MarketVector<sup>TM</sup> Index in the marketing of the product.