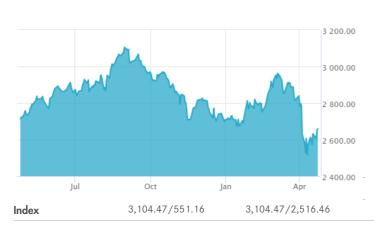


## MVIS® US Listed Pharmaceutical 25 Index

The MVIS® US Listed Pharmaceutical 25 Index (MVPPH) tracks the performance of the 25 largest and most liquid US exchange-listed companies in the pharmaceutical industry. This is a modified market cap-weighted index, and only includes companies that generate at least 50% of their revenue from pharmaceutical related products and services, such as research and development, production, or marketing and sales.

## **Key Features**



#### Size and Liquidity Requirements

Full MCap of at least 150 mln USD. Three month average-daily-trading volume of at least 1 mln USD at a review and also at the previous two reviews. At least 250,000 shares traded per month over the last six months at a review and also at the previous two reviews.

### Pure-Play

Companies have to generate at least 50% revenues from pharmaceuticals.

### Diversification

Company weightings are capped at 20%.

#### Review

Semi-annually in March and September with quarterly rebalances.

## Index Data

INDEX PARAM	METERS		
Launch Date	12 Aug 2011	Components	24
Туре	Sector	Volatility (250 days)	14.66
Currency	USD	Full MCap bn USD	3,123.23
Base Date	29 Sep 2000	Float MCap bn USD	2,455.39
Base Value	1,000.00	Correlation* (250 days)	0.82
		* MSCLACIMI Pharmacouticals	

MSCI ACWI Pharmaceuticals

FUNDAMENTALS*	
Price/Earnings Trailing	40.42
Price/Book	4.27
Price/Sales	1.37
Price/Cash Flow	13.62
Dividend Yield	2.29
on of 21 Mar 2025	

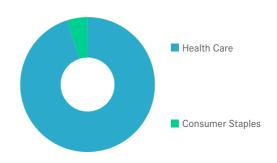
<sup>\*</sup> as of 31 Mar 2025

ANNUALISED PERFORMANCE*			
1 Month	-7.96%		
1 Year	-2.41%		
3 Years	2.64%		
5 Years	7.35%		
Since Inception	4.06%		

<sup>\*</sup> Total Return Net Index

## Sector Weightings

Sector	Count	Weight
Health Care	23	95.12%
Consumer Staples	1	4.88%

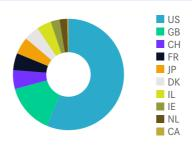


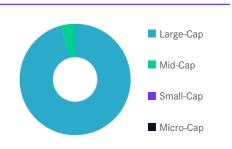


# MVIS® US Listed Pharmaceutical 25 Index

# Country and Size Weightings

/		J
Country	Count	Weight
United States	12	56.37%
United Kingdom	3	14.40%
Switzerland	1	5.47%
France	1	4.96%
Japan	1	4.94%
Denmark	1	4.43%
Israel	1	4.21%
Ireland	2	2.58%
Netherlands	1	2.23%
Canada	1	0.39%





Size	Count	Weight
Large-Cap ( > 6 bn)	19	95.95%
Mid-Cap (1.5 bn - 6 bn)	5	4.05%
Small-Cap (0.2 bn - 1.5 bn)	0	0.00%
Micro-Cap (0.0 bn - 0.2 bn)	0	0.00%

# Index Components

Top Components by Weight	Country	Weight
ELI LILLY & CO	US	12.83%
JOHNSON & JOHNSON	US	6.72%
ABBVIE INC	US	6.05%
NOVARTIS AG-SPONSORED ADR	СН	5.47%
CENCORA INC	US	5.45%
MCKESSON CORP	US	5.25%
SANOFI-ADR	FR	4.96%
TAKEDA PHARM-ADR	JP	4.94%
ASTRAZENECA PLC-SPONS ADR	GB	4.90%
HALEON PLC	GB	4.88%
GSK PLC-SPON ADR	GB	4.63%
MERCK & CO. INC.	US	4.56%
Subtotal		70.64%

Best Performing Components	YTD	1 Day
ELANCO ANIMAL HEALTH INC	-24.11%	3.37%
NOVO-NORDISK A/S-SPONS ADR	-27.90%	2.32%
SANOFI-ADR	9.93%	2.26%
ORGANON & CO	-21.56%	2.22%
TEVA PHARMACEUTICAL-SP ADR	-35.16%	2.07%

Worst Performing Components	YTD	1 Day
BRISTOL-MYERS SQUIBB CO	-12.28%	-2.59%
HALEON PLC	7.23%	-2.11%
JOHNSON & JOHNSON	8.30%	-1.50%
NOVARTIS AG-SPONSORED ADR	16.59%	-1.15%
TAKEDA PHARM-ADR	17.11%	-0.98%

## Symbols

	Symbol	ISIN	WKN	Sedol	Bloomberg	Reuters	Telekurs
Price Return	MVPPH	DE000SLA0LS2	SLA0LS	B4RGLR2	MVPPH	.MVPPH	13624427
Total Return Net	MVPPHTR	DE000SLA0LT0	SLA0LT	B4LWXJ2	MVPPHTR	.MVPPHTR	13624431
Total Return Gross	MVPPHTRG	DE000SLA1CM2	SLA1CM	B88HTJ0	MVPPHTRG	.MVPPHTRG	20729426



# MVIS® US Listed Pharmaceutical 25 Index

For further information visit www.marketvector.com

Nothing on this factsheet shall be considered a solicitation to buy or an offer to sell a security, or any other product or service, to any person in any jurisdiction where such offer, solicitation, purchase or sale would be unlawful under the laws of such jurisdiction. Neither MarketVector Indexes GmbH nor any of its licensors makes any warranties or representations, express or implied, to the user with respect to any of the data contained herein. The data is provided for informational purposes only, and the Company shall not be responsible or liable for the accuracy, usefulness or availability of any information transmitted or made available through it. The MarketVector<sup>TM</sup> family of indexes (MarketVector<sup>TM</sup>, Bluestar<sup>®</sup>), MVIS<sup>®</sup>) is protected through various intellectual property rights and unfair competition and misappropriation laws. MVIS<sup>®</sup> is a registered trademark of Van Eck Associates Corporation that has been licensed to MarketVector Indexes GmbH. MarketVector<sup>TM</sup> and MarketVector Indexes<sup>TM</sup> are pending trademarks of Van Eck Associates Corporation. BlueStar<sup>®</sup>, BlueStar Indexes<sup>®</sup>, BIGI<sup>®</sup> and BIGITech<sup>®</sup> are trademarks of MarketVector Indexes GmbH. You require a licence to launch any product whose performance is linked to the value of a particular MarketVector<sup>TM</sup> Index and for all use of the MarketVector<sup>TM</sup> name or name of the MarketVector<sup>TM</sup> Index in the marketing of the product.