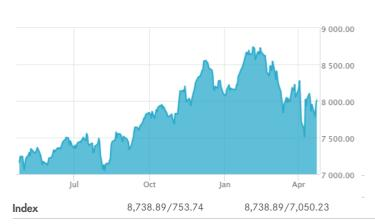


MVIS® US Listed Retail 25 Index

The MVIS® US Listed Retail 25 Index (MVRTH) tracks the performance of the 25 largest and most liquid US exchange-listed companies in the retail industry. This is a modified market cap-weighted index, and only includes companies that generate at least 50% of their revenue from retail, such as retail distribution, wholesale, online retail, direct mail retail, multi-line retail, or specialty retail.

Key Features



Size and Liquidity Requirements

Full MCap of at least 150 mln USD. Three month average-daily-trading volume of at least 1 mln USD at a review and also at the previous two reviews. At least 250,000 shares traded per month over the last six months at a review and also at the previous two reviews.

Companies have to generate at least 50% revenues from retail.

Diversification

Company weightings are capped at 20%.

Semi-annually in March and September with quarterly rebalances.

Index Data

INDEX PARAM	METERS		
Launch Date	12 Aug 2011	Components	25
Туре	Sector	Volatility (250 days)	16.20
Currency	USD	Full MCap bn USD	4,517.13
Base Date	29 Sep 2000	Float MCap bn USD	3,330.67
Base Value	1,000.00	Correlation* (250 days)	0.87
		* MCCL ACM/L Potailing	

MSCI ACWI Retailing

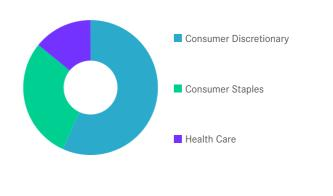
FUNDAMENTALS*	
Price/Earnings Trailing	30.98
Price/Book	7.39
Price/Sales	0.70
Price/Cash Flow	15.69
Dividend Yield	1.19
as of 31 Mar 2025	

ANNUALISED PERFORMANCE*				
1 Month	0.26%			
1 Year	10.96%			
3 Years	7.44%			
5 Years	13.65%			
Since Inception	8.84%			

^{*} Total Return Net Index

Sector Weightings

Sector	Count	Weight
Consumer Discretionary	13	56.75%
Consumer Staples	8	29.13%
Health Care	4	14.13%



Large-Cap

Mid-Cap

Small-Cap

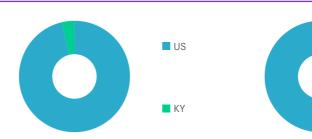
■ Micro-Cap



MVIS® US Listed Retail 25 Index

Country and Size Weightings

•		•
Country	Count	Weight
United States	24	96.28%
Cayman Islands	1	3.72%



Size	Count	Weight
Large-Cap (> 6 bn)	25	100.00%
Mid-Cap (1.5 bn - 6 bn)	0	0.00%
Small-Cap (0.2 bn - 1.5 bn)	0	0.00%
Micro-Cap (0.0 bn - 0.2 bn)	0	0.00%

Index Components

Top Components by Weight	Country	Weight
AMAZON.COM INC	US	18.04%
WALMART INC	US	9.62%
COSTCO WHOLESALE CORP	US	9.07%
HOME DEPOT INC	US	7.41%
TJX COMPANIES INC	US	5.40%
MCKESSON CORP	US	4.83%
O REILLY AUTOMOTIVE INC	US	4.71%
CVS HEALTH CORP	US	4.52%
LOWES COS INC	US	4.26%
JD.COM INC-ADR	KY	3.72%
AUTOZONE INC	US	3.60%
CENCORA INC	US	3.02%
Subtotal		78.21%

Best Performing Components	YTD	1 Day
AMAZON.COM INC	-17.68%	4.28%
CARVANA CO	8.64%	4.24%
LULULEMON ATHLETICA INC	-30.48%	1.58%
DOLLAR TREE	11.33%	1.55%
TRACTOR SUPPLY COMPANY	-3.99%	0.89%

Worst Performing Components	YTD	1 Day
TARGET CORP	-31.23%	-2.07%
DOLLAR GENERAL CORP	27.72%	-1.41%
KROGER CO	18.32%	-1.34%
O REILLY AUTOMOTIVE INC	16.42%	-0.94%
AUTOZONE INC	14.06%	-0.72%

Symbols

	Symbol	ISIN	WKN	Sedol	Bloomberg	Reuters	Telekurs
Price Return	MVRTH	DE000SLA0LU8	SLAOLU	B3ZB7L8	MVRTH	.MVRTH	13624434
Total Return Net	MVRTHTR	DE000SLA0LV6	SLAOLV	B402887	MVRTHTR	.MVRTHTR	13624436
Total Return Gross	MVRTHTRG	DE000SLA1CH2	SLA1CH	B8BHHS2	MVRTHTRG	.MVRTHTRG	20729413



MVIS® US Listed Retail 25 Index

For further information visit www.marketvector.com

Nothing on this factsheet shall be considered a solicitation to buy or an offer to sell a security, or any other product or service, to any person in any jurisdiction where such offer, solicitation, purchase or sale would be unlawful under the laws of such jurisdiction. Neither MarketVector Indexes GmbH nor any of its licensors makes any warranties or representations, express or implied, to the user with respect to any of the data contained herein. The data is provided for informational purposes only, and the Company shall not be responsible or liable for the accuracy, usefulness or availability of any information transmitted or made available through it. The MarketVectorTM family of indexes (MarketVectorTM, Bluestar[®]), MVIS[®]) is protected through various intellectual property rights and unfair competition and misappropriation laws. MVIS[®] is a registered trademark of Van Eck Associates Corporation that has been licensed to MarketVector Indexes GmbH. MarketVectorTM and MarketVector IndexesTM are pending trademarks of Van Eck Associates Corporation. BlueStar[®], BlueStar Indexes[®], BIGI[®] and BIGITech[®] are trademarks of MarketVector Indexes GmbH. You require a licence to launch any product whose performance is linked to the value of a particular MarketVectorTM Index and for all use of the MarketVectorTM name or name of the MarketVectorTM Index in the marketing of the product.