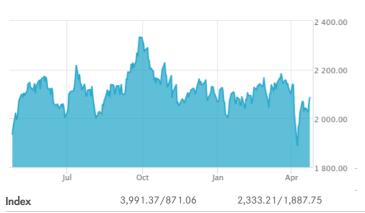


# MVIS® Global Low Carbon Energy Index

The MVIS® Global Low Carbon Energy Index (MVSMOG) tracks the performance of the largest and most liquid companies in the global low carbon energy industry. This is a modified market cap-weighted index, and only includes companies that generate at least 50% of their revenue from renewable sources of energy, the development of related technologies, or sustainable building products that reduce energy consumption. MVSMOG covers at least 95% of the investable universe.

### **Key Features**



### Size and Liquidity Requirements

Full MCap of at least 150 mln USD. Three month average-daily-trading volume of at least 1 mln USD at a review and also at the previous two reviews. At least 250,000 shares traded per month over the last six months at a review and also at the previous two reviews.

#### Universe

Companies have to derive 50% of revenue or operating activity from the production of, or technology related to renewable energy or energy efficiency.

#### Diversification

Company weightings are capped at 8%.

#### Review

Quarterly.

### Index Data

INDEX PARAM	METERS		
Launch Date	23 Feb 2021	Components	57
Туре	Sector	Volatility (250 days)	20.76
Currency	USD	Full MCap bn USD	1,537.12
Base Date	31 Dec 2015	Float MCap bn USD	1,118.04
Base Value	1,000.00	Correlation* (250 days)	0.79
		* 000 01 1 101 5	

<sup>\*</sup> S&P Global Clean Energy

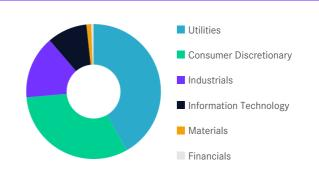
FUNDAMENTALS*	
Price/Earnings Trailing	100.47
Price/Book	2.11
Price/Sales	1.47
Price/Cash Flow	8.68
Dividend Yield	1.98
20 of 21 Mar 2025	

ANNUALISED PERFORMANCE*			
1 Month	-2.71%		
1 Year	8.14%		
3 Years	-8.35%		
5 Years	6.82%		
Since Inception	8.21%		

<sup>\*</sup> Total Return Net Index

### Sector Weightings

Utilities 23  Consumer Discretionary 11  Industrials 11  Information Technology 9  Materials 2	Discretionary 11 31.82% 11 15.08% n Technology 9 9.61%	Sector	Count	Weight
Industrials 11 Information Technology 9	11 15.08% n Technology 9 9.61% 2 1.14%	Utilities	23	41.80%
Information Technology 9	n Technology 9 9.61% 2 1.14%	Consumer Discretionary	11	31.82%
	2 1.14%	Industrials	11	15.08%
Materials 2		Information Technology	9	9.61%
	1 0.55%	Materials	2	1.14%
Financials 1		Financials	1	0.55%

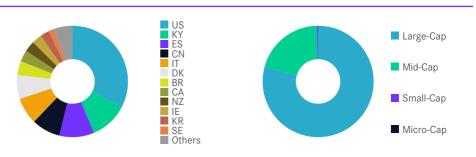




# MVIS® Global Low Carbon Energy Index

## Country and Size Weightings

Country	Count	Weight
United States	16	32.77%
Cayman Islands	6	10.90%
Spain	3	10.14%
China	3	8.35%
Italy	2	7.75%
Denmark	3	6.93%
Brazil	3	4.10%
Canada	5	3.32%
New Zealand	3	3.17%
Ireland	1	2.91%
South Korea	2	2.60%
Sweden	1	1.71%
Others	9	5.34%



Size	Count	Weight
Large-Cap ( > 6 bn)	25	79.29%
Mid-Cap (1.5 bn - 6 bn)	30	20.33%
Small-Cap (0.2 bn - 1.5 bn)	2	0.38%
Micro-Cap (0.0 bn - 0.2 bn)	0	0.00%

## Index Components

Top Components by Weight	Country	Weight
IBERDROLA SA	ES	8.33%
TESLA INC	US	8.30%
NEXTERA ENERGY INC	US	7.57%
ENEL SPA	IT	7.42%
BYD CO LTD	CN	6.78%
XPENG INC - ADR	KY	4.23%
VESTAS WIND SYSTEMS A/S	DK	3.59%
LI AUTO INC	KY	3.36%
FIRST SOLAR INC	US	2.98%
KINGSPAN GROUP PLC	IE	2.91%
CENTRAIS ELEC BRAS-SP ADR CM	BR	2.76%
OWENS CORNING INC	US	2.76%
Subtotal		61.01%

Best Performing Components	YTD	1 Day
XPENG INC - ADR	73.18%	7.34%
SAMSUNG SDI CO LTD	-18.83%	7.34%
TESLA INC	-37.91%	5.37%
NIO INC - ADR	-9.86%	4.80%
SIMPLO TECHNOLOGY	-14.47%	3.97%

Worst Performing Components	YTD	1 Day
ENPHASE ENERGY INC	-34.38%	-15.65%
ORSTED A/S	-11.20%	-4.77%
PLUG POWER INC	-60.53%	-3.89%
SUNRUN INC	-28.00%	-3.20%
FIRST SOLAR INC	-25.61%	-3.14%

## Symbols

	Symbol	ISIN	WKN	Sedol	Bloomberg	Reuters	Telekurs
Price Return	MVSMOG	DE000SL0CSY2	SLOCSY	BM8QRP7	MVSMOG	.MVSMOG	110099625
Total Return Net	MVSMOGTR	DE000SL0CSZ9	SLOCSZ	BM8QRQ8	MVSMOGTR	.MVSMOGTR	110099628
Total Return Gross	-	-	-	-	-	-	-



# MVIS® Global Low Carbon Energy Index

For further information visit www.marketvector.com

Nothing on this factsheet shall be considered a solicitation to buy or an offer to sell a security, or any other product or service, to any person in any jurisdiction where such offer, solicitation, purchase or sale would be unlawful under the laws of such jurisdiction. Neither MarketVector Indexes GmbH nor any of its licensors makes any warranties or representations, express or implied, to the user with respect to any of the data contained herein. The data is provided for informational purposes only, and the Company shall not be responsible or liable for the accuracy, usefulness or availability of any information transmitted or made available through it. The MarketVector<sup>TM</sup> family of indexes (MarketVector<sup>TM</sup>, Bluestar<sup>®</sup>), MVIS<sup>®</sup>) is protected through various intellectual property rights and unfair competition and misappropriation laws. MVIS<sup>®</sup> is a registered trademark of Van Eck Associates Corporation that has been licensed to MarketVector Indexes GmbH. MarketVector<sup>TM</sup> and MarketVector Indexes<sup>TM</sup> are pending trademarks of Van Eck Associates Corporation. BlueStar<sup>®</sup>, BlueStar Indexes<sup>®</sup>, BIGI<sup>®</sup> and BIGITech<sup>®</sup> are trademarks of MarketVector Indexes GmbH. You require a licence to launch any product whose performance is linked to the value of a particular MarketVector<sup>TM</sup> Index and for all use of the MarketVector<sup>TM</sup> name or name of the MarketVector<sup>TM</sup> Index in the marketing of the product.