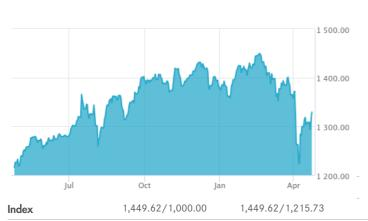


MarketVector[™] Total Global Equity Index

The MarketVector™ Total Global Equity Index (MVTGLE) is a broad global index tracking the performance of companies from circa 150 markets, targeting a coverage of 98% of the free-float market capitalization of the eligible universe of each country.

Key Features



Coverage

Top 98% of most liquid companies in each available market/country.

Companies are weighted by free-float market capitalization.

Review

Quarterly.

Index Data

INDEX PARAM	METERS		
Launch Date	29 Feb 2024	Components	8222
Туре	Global	Volatility (250 days)	14.08
Currency	USD	Full MCap bn USD	74,473.01
Base Date	31 Dec 2022	Float MCap bn USD	74,473.01
Base Value	1,000.00	Correlation* (250 days)	0.00
		*	

FUNDAMENTALS*	
Price/Earnings Trailing	22.19
Price/Book	2.80
Price/Sales	1.94
Price/Cash Flow	11.84
Dividend Yield	1.88
f 21 M 2025	

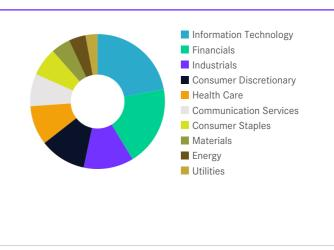
^{*} as of 31 Mar 2025

ANNUALISED PERFORM	AANCE*
1 Month	-3.96%
1 Year	9.05%
3 Years	-
5 Years	-
Since Inception	13.10%

^{*} Total Return Net Index

Sector Weightings

Sector	Count	Weight
Information Technology	1173	21.58%
Financials	1164	18.75%
Industrials	1460	11.74%
Consumer Discretionary	907	10.90%
Health Care	691	9.23%
Communication Services	310	7.58%
Consumer Staples	517	6.61%
Materials	849	4.50%
Energy	328	3.99%
Utilities	321	2.80%

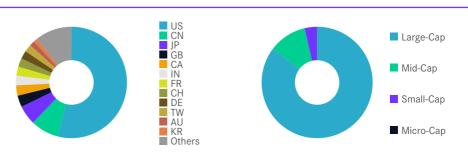




MarketVector[™] Total Global Equity Index

Country and Size Weightings

	,	
Country	Count	Weight
United States	1479	54.04%
China	1201	8.13%
Japan	890	5.64%
United Kingdom	230	3.37%
Canada	240	2.99%
India	626	2.80%
France	77	2.63%
Switzerland	76	2.49%
Germany	96	2.38%
Taiwan	472	2.17%
Australia	185	1.54%
South Korea	496	1.13%
Others	2154	10.68%



Size	Count	Weight
Large-Cap (> 6 bn)	1672	85.35%
Mid-Cap (1.5 bn - 6 bn)	2723	10.99%
Small-Cap (0.2 bn - 1.5 bn)	3351	3.58%
Micro-Cap (0.0 bn - 0.2 bn)	475	0.07%

Index Components

Top Components by Weight	Country	Weight
APPLE INC	US	3.47%
MICROSOFT CORP	US	3.10%
NVIDIA CORP	US	2.83%
AMAZON.COM INC	US	1.98%
META PLATFORMS INC	US	1.19%
ALPHABET INC-CL A	US	1.02%
TAIWAN SEMICONDUCTOR MANUFAC	TW	0.88%
ALPHABET INC C-SHARES	US	0.85%
BROADCOM INC	US	0.80%
TESLA INC	US	0.80%
JPMORGAN CHASE & CO	US	0.75%
ELI LILLY & CO	US	0.74%
Subtotal		18.41%

Best Performing Components	YTD	1 Day
PONY AI ADR	-62.16%	30.53%
SILLAJEN INC	70.01%	29.90%
PEGASYSTEMS INC	-4.92%	28.78%
PALADIN ENERGY LTD	-32.08%	25.01%
SUMMIT THERAPEUTICS PLC	86.21%	21.50%

Worst Performing Components	YTD	1 Day
ASPEN PHARMACARE HOLDINGS LT	-31.17%	-30.82%
EYEBRIGHT MEDICAL TECHNOLO-A	-5.51%	-19.81%
WERIDE ADR	-48.52%	-16.95%
ENPHASE ENERGY INC	-34.38%	-15.65%
RAMELIUS RESOURCES LTD	27.25%	-14.36%

Symbols

	Symbol	ISIN	WKN	Sedol	Bloomberg	Reuters	Telekurs
Price Return	MVTGLE	DE000SL0KSQ1	SLOKSQ	BMCGMQ9	MVTGLE	.MVTGLE	132775909
Total Return Net	MVTGLETR	DE000SL0KSR9	SLOKSR	BMCGMR0	MVTGLETR	.MVTGLETR	132775922
Total Return Gross	MVTGLETG	DE000SL0KSS7	SLOKSS	BMCGMS1	MVTGLETG	.MVTGLETG	132775928



MarketVector[™] Total Global Equity Index

For further information visit www.marketvector.com

Nothing on this factsheet shall be considered a solicitation to buy or an offer to sell a security, or any other product or service, to any person in any jurisdiction where such offer, solicitation, purchase or sale would be unlawful under the laws of such jurisdiction. Neither MarketVector Indexes GmbH nor any of its licensors makes any warranties or representations, express or implied, to the user with respect to any of the data contained herein. The data is provided for informational purposes only, and the Company shall not be responsible or liable for the accuracy, usefulness or availability of any information transmitted or made available through it. The MarketVectorTM family of indexes (MarketVectorTM, Bluestar[®]), MVIS[®]) is protected through various intellectual property rights and unfair competition and misappropriation laws. MVIS[®] is a registered trademark of Van Eck Associates Corporation that has been licensed to MarketVector Indexes GmbH. MarketVectorTM and MarketVector IndexesTM are pending trademarks of Van Eck Associates Corporation. BlueStar[®], BlueStar Indexes[®], BIGI[®] and BIGITech[®] are trademarks of MarketVector Indexes GmbH. You require a licence to launch any product whose performance is linked to the value of a particular MarketVectorTM Index and for all use of the MarketVectorTM name or name of the MarketVectorTM Index in the marketing of the product.